## Summary of Superior Court Activity Mecklenburg County District 26



## 2009

Prepared by Mecklenburg County Manager's Office



150% 3,500 122% 3,000 112% 108% 2,500 100% % Disposed **81%** 2,000 1,500 50% 1,000 500 0% 0 Jan - Mar Jul - Sep Oct - Dec Apr - Jun ■ Filed 2619 2201 2539 2367 Disposed 2946 2689 2730 1925 Rate 81% 112% 122% 108%

Figure 1. Clearance Rate- All Felonies

- Overall average clearance rate during 2009 was 106 percent.
- Clearance rate dropped significantly October December, a result of a large drop in the number of cases disposed.

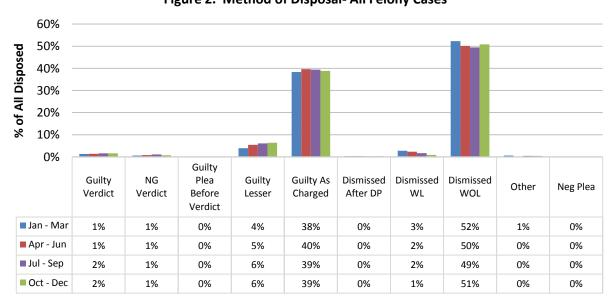
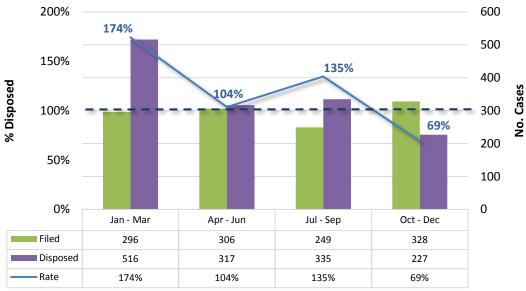


Figure 2. Method of Disposal- All Felony Cases

- 2 percent of all felony cases were disposed by trial during 2009.
- 51 percent of all felony disposals were dismissed without leave by the District Attorney.
- 39 percent of felony disposals were by guilty plea before trial.

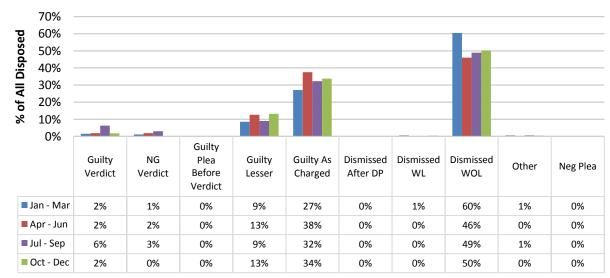
Figure 3. Clearance Rate- Persons



- Overall, the clearance rate for Persons cases was 118 percent, driven by an exceptionally high number of disposals January - March.
- At 69 percent during October December, Persons recorded the lowest quarterly clearance rate.

Figure 4. Method of Disposal-Persons

(Does not include murder or manslaughter cases)



- 60 percent of Person cases disposed January March were dismissed without leave by the District Attorney.
- 9 percent of Person disposals during July September occurred at trial.

150% 1,800 130% 1,600 115% 1,400 108% 100% 1,200 % Disposed No. Case: **82%** 1,000 800 50% 600 400 200 0% 0 Jan - Mar Jul - Sep Oct - Dec Apr - Jun ■ Filed 1485 1294 1495 1353 Disposed 1708 1688 1609 1112

Figure 5. Clearance Rate- Property

Overall clearance rate for Property cases was 111 percent.

115%

Rate

The clearance rate peaked at 130 percent April - June, driven by a lower than average number of filings.

108%

130%

82%

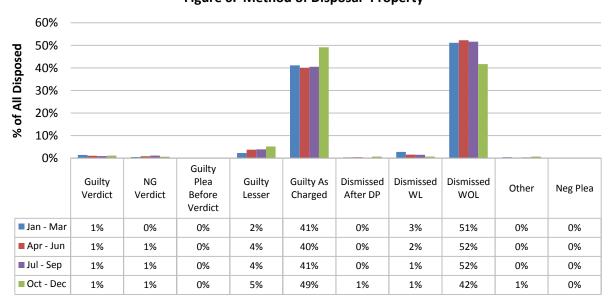


Figure 6. Method of Disposal- Property

- Half of all disposed property cases were dismissed without leave by the District Attorney.
- 42 percent of disposed property cases occurred as a result of a guilty plea.

150% 900 800 116% 700 98% 100% 600 % Disposed 87% 500 **87%** 400 50% 300 200 100 0% 0 Jan - Mar Jul - Sep Oct - Dec Apr - Jun ■ Filed 820 576 784 659 Disposed 710 668 769 574 Rate 87% 116% 98% 87%

**Figure 7. Clearance Rate- Controlled Substances** 

- At 96 percent, Controlled Substance cases recorded the lowest overall average clearance rate of the groups considered in this report.
- Only April June was a positive (>100 percent) clearance rate recorded. This
  coincides with a lower than average number of filings during the same period.

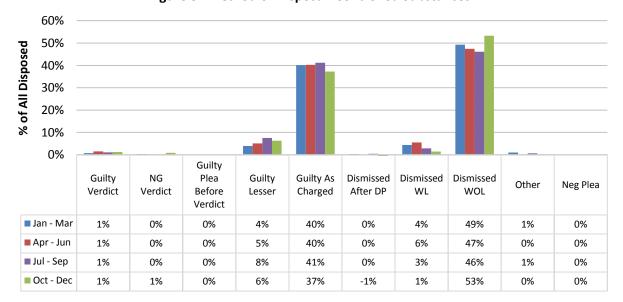


Figure 8. Method of Disposal-Controlled Substances

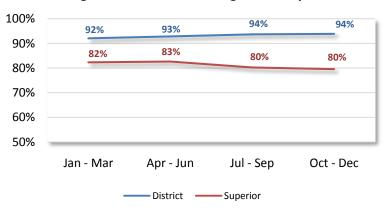
- 49 percent of disposed Controlled Substance cases were dismissed without leave by the District Attorney.
- 40 percent of disposed Controlled Substance cases occurred by guilty plea.

Figure 9. Clearance Rate by Case Type



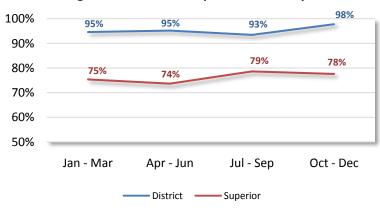
At 96 percent, Controlled Substance cases recorded the lowest overall average clearance rate.

Figure 10. % Cases Pending <= 365 Days



On average, 81 percent of active, pending cases in Superior Court were 365 days old or less. District Court data is provided for context.

Figure 11. % Cases Disposed <= 365 Days



On average, 76 percent of felony cases disposed in Superior Court were 365 days old or less. District Court data is provided for context.