







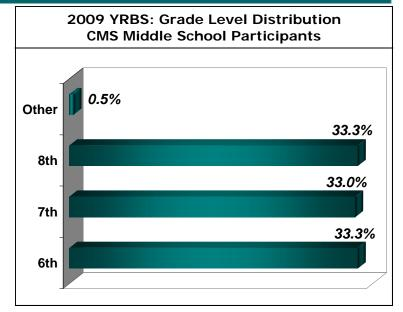
2009 HIGHLIGHTS

Charlotte-Mecklenburg Middle School Students

The Youth Risk Behavior Survey (YRBS), produced by the Centers for Disease Control and conducted every two years, assesses health risk behaviors that contribute to some of the leading causes of morbidity and mortality in youth.

In 2009, the YRBS was administered in 33 public middle schools in Charlotte-Mecklenburg County. Among the 2,791 middle school students participating:

- 49% were female
- 51% were male
- 44% were Black, non Hispanic
- 33% were White, non Hispanic
- 19% were Hispanic/ Latino
- 4% were of Other Races



2009 Data Highlights for the Charlotte Mecklenburg – Middle School YRBS

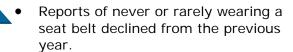
The survey content of the Middle and High School YRBS are similar with the exception that questions used in the middle school survey are worded differently to reflect appropriate reading levels of students. Participants in the survey completed a self-administered, anonymous questionnaire. Local parental permission procedures were followed before survey administration.

Organization of the Data

Survey data is divided into 9 categories:

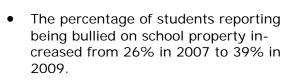
- Personal Safety
- Bullying and Harassment
- Psychological Health
- Substance Abuse
- Sexual Behavior
- Weight Management and Nutrition
- Physical Activity
- Selected Health Issues
- Assets for Healthy Youth Development

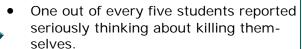
Positive Trends



 65% of students have at least one teacher or other adult in school they could talk to if they had a problem.

Areas for Improvement





 A third of students reported ever having had a drink of alcohol other than a few sips.









2009 HIGHLIGHTS

Charlotte-Mecklenburg Middle School Students

The first local YRBS was administered in 2005 but only included Charlotte-Mecklenburg high school students. In the spring of 2007 the YRBS was administered to both middle and high school students. The results of the 2009 middle school survey show some encouraging findings, but also point to behavior practices among middle school youth that could result in serious health consequences.

Personal Safety

| | 2007 | 2009 |
|--|------|------|
| Among students who rode a bicycle, never or rarely wore a bicycle helmet in the past year | 69% | 74% |
| Ever rode with a driver in a car or other vehicle who had been drinking alcohol | 27% | 28% |
| Ever carried a weapon such as a gun, knife, club | 30% | 31% |
| Diid not go to school because they felt unsafe at school or on their way to or from school one or more times in the past 30 days | 4% | 10% |
| Had property, such as their clothing, or books stolen or deliberately damaged on school property one or more times in the past 12 months | 32% | 32% |

Bullying and Harassment

| | 2007 | 2009 |
|---|------|------|
| Have been harassed or bullied on school property one or more times during the past 12 months | 26% | 39% |
| Have ever bullied someone on school property | N/A | 34% |
| Have been the victim of teasing or name calling because of their weight, size, or physical appearance during the past 30 days | 35% | 52% |
| Have been electronically bullied, such as through email, chat rooms, instant messaging, Web sites, or text messaging | N/A | 18% |
| Agree or strongly agree that harassment and bullying by other students is a problem at their school | 53% | 59% |

Psychological Health

| | 2007 | |
|--|------|-----|
| Felt so sad or hopeless almost every day for two weeks or more in a row that they stopped doing some usual activities in the past year | 21% | 23% |
| Seriously thought about killing themselves | 18% | 20% |
| Made a plan about how they would kill themselves | 13% | 14% |
| Would most likely talk to a teacher or other adult in this school when they feel sad, empty, hopeless, angry or anxious | N/A | 3% |









2009 HIGHLIGHTS

Charlotte-Mecklenburg Middle School Students

Substance Abuse

| Cabstarios / tausc | | |
|--|------|------|
| | 2007 | 2009 |
| Smoked cigarettes on one or more days in the past 30 days | 7% | 6% |
| Ever had a drink of alcohol, other than a few sips | 29% | 33% |
| Ever used marijuana | 11% | 12% |
| Agree or strongly agree that illegal drugs are a problem at their school | 33% | 36% |
| Sniffed glue, breathed the contents of aerosol spray cans, or inhaled any paints or sprays to get high one or more times during their life | 13% | 12% |

Sexual Behavior

| | 2007 | 2009 |
|---|------|------|
| Have ever been taught about abstaining from sexual activity | 74% | N/A |
| Parents or other adults in the students' family ever talked with the students about what they expect the students to do or not to do when it comes to sex | 65% | N/A |
| Have ever been taught about chlamydia, gonorrhea, syphilis, human papillomavirus, or genital warts | 47% | N/A |
| Had ever been taught in school about AIDS or HIV infection | 79% | 75% |

Weight Management/Nutrition

| | 2007 | 2009 |
|---|------|------|
| Described themselves as slightly or very overweight | 21% | 24% |
| Are trying to lose weight | 40% | 43% |
| Ate breakfast on seven of the past seven days | 43% | 50% |

Physical Activity

| | 2007 | 2009 |
|---|------|------|
| Physically active for a total of 60 minutes or more per day on five or more of the past seven days | 57% | |
| Attended physical education (PE) classes on one or more days in an average week when they are in school | 68% | 69% |
| Played on one or more sports teams during the past 12 months | 60% | 60% |
| Watched three or more hours per day of TV on an average school day | 44% | 45% |









2009 HIGHLIGHTS

Charlotte-Mecklenburg Middle School Students

Selected Health Issues

| | 2007 | 2009 |
|---|------|------|
| Ever been told by a doctor or nurse that they had asthma | 17% | 18% |
| Last saw a doctor or nurse during the past 12 months for a check-up or physical exam when they were not sick or injured | 56% | 57% |
| Last saw a dentist during the past 12 months for a check-up, exam, teeth cleaning or other dental work | 64% | 61% |
| Get eight or more hours of sleep on an average school night | 63% | 60% |

Assets for Healthy Youth Developments

| | 2007 | 2009 |
|--|------|------|
| Parents have rules about what the students do on the Internet | 65% | 62% |
| Parents have rules about what the students watch on TV | 47% | 47% |
| Parents or other adults in their family never or rarely talk with them about what they are doing in school | 14% | N/A |
| Agree or strongly agree that their parents or other adults in the students' family have clear rules and standards for the students' behavior | 84% | 85% |
| Agree or strongly agree that their school has clear rules and consequences for behavior | 78% | N/A |
| There was at least one teacher or other adult in this school that they could talk to if they had a problem | 68% | 65% |
| Agree or strongly agree that in their community they feel like they matter to people | 51% | 53% |

N/A: Data for health indicator was not collected during this particular year