

Mecklenburg County April 15, 2014 @ 3:00 p.m. Agenda

## Building-Development Commission

- 1. Minutes Approved
- 2. BDC Member Issues
- 3. Public Attendee Issues

4.	IRT – Subcommittee Final Report to the BDCJ. Bartl & G. Morton											
5.	TAB Appointment Renewals & ReplacementsCode Administrators											
6.	Report on Plan Review Means of Egress (MOE)A. Scoggins, M. Sellers & C. Walker											
7.	Quarterly Reports         a. Technical Advisory Board Quarterly Report.         b. Consistency Team Report.         c. Commercial Plan Review.         d. Code Compliance Report.											
8.	Quarterly BDC Bulletin ExerciseJim Bartl											
9.	<ul> <li>Department Statistics and Initiatives ReportJim Bartl</li> <li>Statistics Report</li> <li>Status Report on Various Department Initiatives</li> <li>Other</li> <li>Manager/CA Added Comments</li> </ul>											
10.	Adjournment											

The next BDC Meeting is scheduled for <u>3:00 p.m. on May 20, 2014</u>. Please mark your calendars.

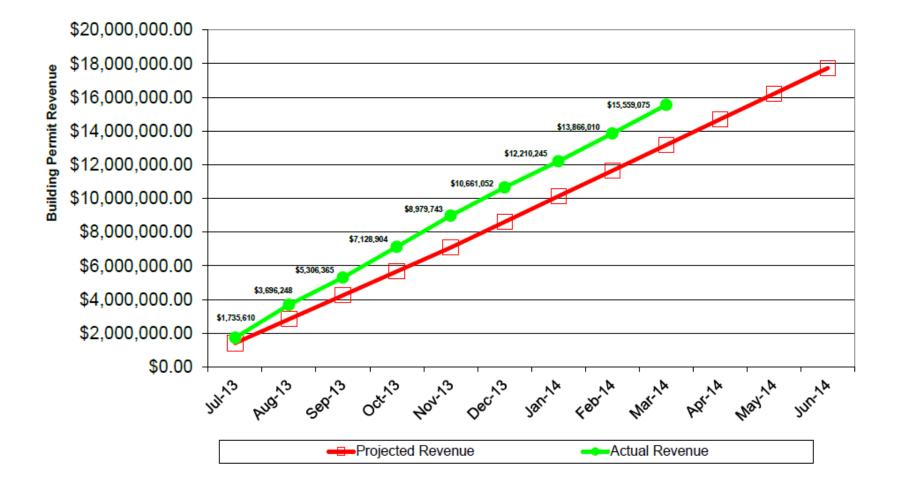
### PERMIT REVENUE 3-2009 thru 3-2014

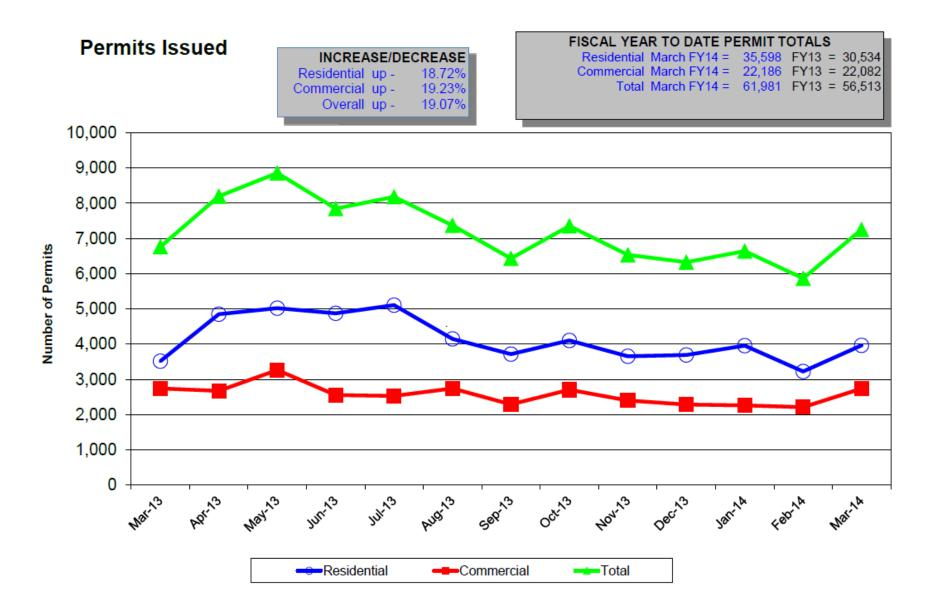
2,500,000.00 -																																																		ų	2									
2,000,000.00 -																																							1,913,729					,006			,152				COE'C/E'T	1.735.610	1 960 638	2	1 822.539	1.850,839	1,681,309		5,765	1,693,065
1,500,000.00 -				311																						,868			1,434,551	1,324,688	1,535,978	8,747			1 443 556	1 361 488	1 435.293			1,528,107	1,422,721	1,477,828		1,642,006	1,437,356	- 1,461,628	1,636,152	_	1542	9000/21001	1 575 334		' 	1,610,116			1,61	1,549,193	1,655,765	1,6
				1,279,31	938,543									995,293	1,141,393	248	1,063,264		73	<b>361,032</b>	1,024,208				1,053,631	1,291,86	1,182,380	1,039,734		1,32		1,308,74	1,171,784	1,034,529	1,038,/33		1	1,155,078					1,200,325					1,285,33												
1,000,000.00 -	696,643	922,927	689,234		938	846,098	812.380	762.508	CAC 017	115,040	667,996	745,827	746,607	5		904,2		854,523	898,073	8		821,110	836,225	806,942																	İ			ľ															İ	
500,000.00 -										_																																																	+	
0.00 -	Mar-09	Apr-09	Mav-09	60-unf	60-Inf	Aug-09	Sep-09	04-09	Nor OF	60-00N	Dec-09	Jan-10	Feb-10	Mar-10	Apr-10	May-10	Jun-10	Jul-10	Aug-10	Sep-10	Oct-10	Nov-10	Dec-10	Jan-11	Feb-11	Mar-11	Apr-11	May-11	11-un(	11-lot	Aug-11	Sep-11	0ct-11	TI-NON	Dec-11	Fah-12	Mar-12	Apr-12	May-12	Jun-12	Jul-12	Aug-12	Sep-12	Oct-12	Nov-12	Dec-12	Jan-13	Feb-13	Mar-13	ct-ride	ct-yein	11-11	Alle-13	Sep-13	0ct-13	Nov-13	Dec-13	Jan-14	Feb-14	Mar-14

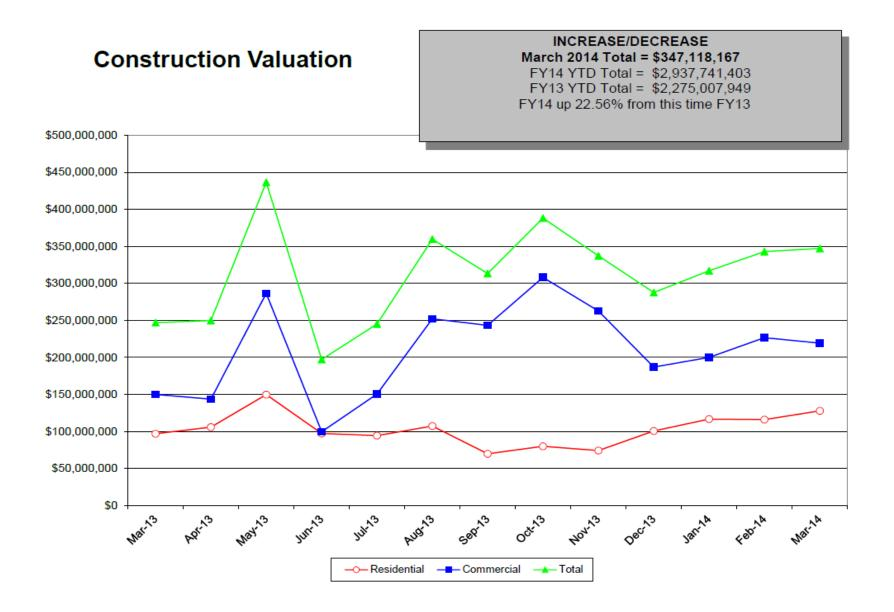
## **Building Permit Revenue**

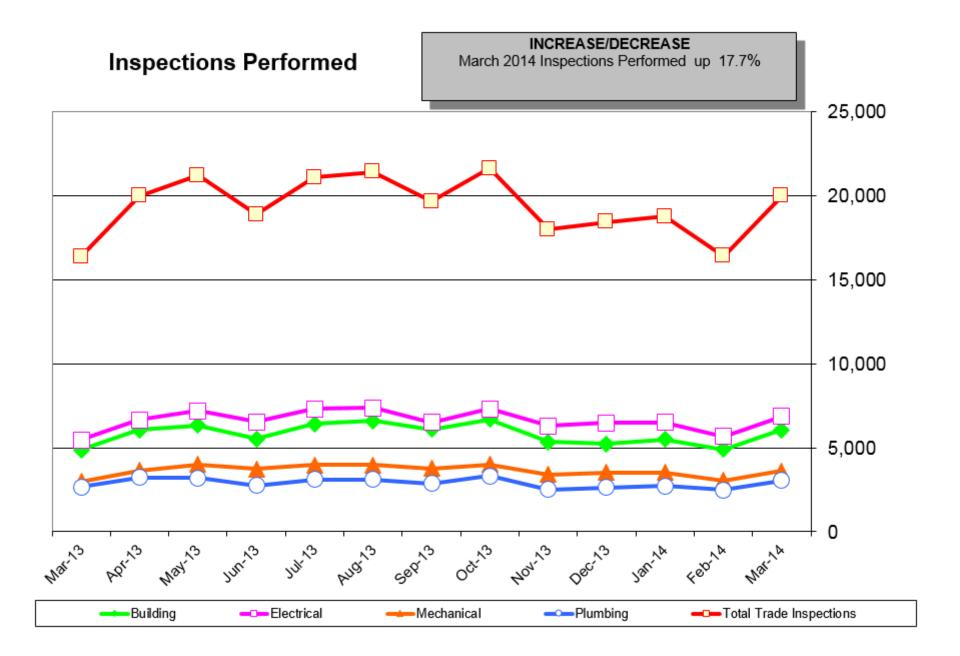
### INCREASE/DECREASE

March 2014 Permit Revenue = \$1,693,065 FY14 Year-To-Date Permit Revenue = \$15,559,075 18.09% above Projected YTD Permit Revenue







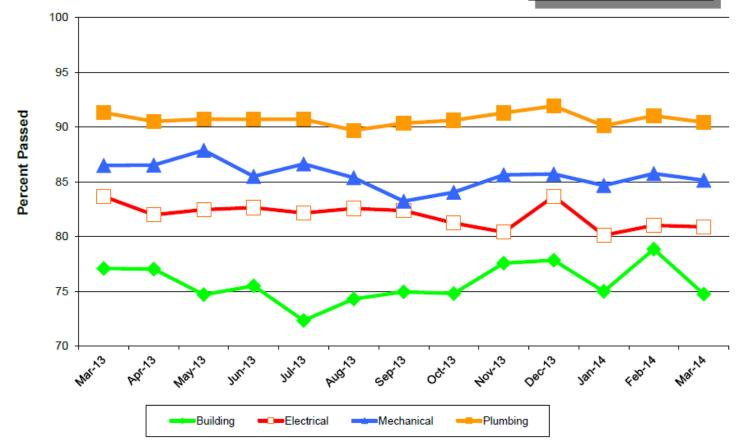


Insp. Req.	Feb	March	Insp. Perf.	Feb	March	% Change
Bldg.	5054	6173	Bldg.	4899	6076	+19.6%
Elec.	5749	6833	Elec.	5670	6861	+18.4%
Mech.	3093	3589	Mech.	3065	3617	+15.3%
Plbg.	2566	3077	Plbg.	2501	3052	+19.1%
Total	16,462	19,672	Total	16,135	19,606	+17.7%

# Inspection Activity: inspections performed

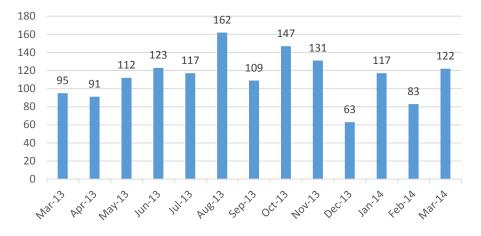
Changes (Feb/March); Bldg up >19%\_\_, Elec up >18%\_\_, Mech up >15%\_\_, Plbg up >19% Inspections performed were 99.66% of inspections requested

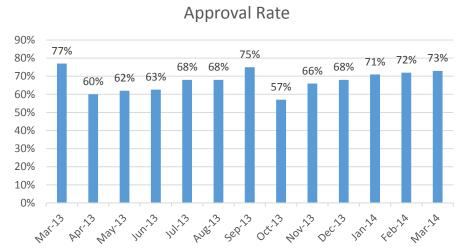
March 2014 Pass Rates:												
Building	74.74%											
Electrical	80.87%											
Mechanical	85.13%											
Plumbing	90.43%											
OVERALL:	81.85%											



## **Inspection Pass Rates**

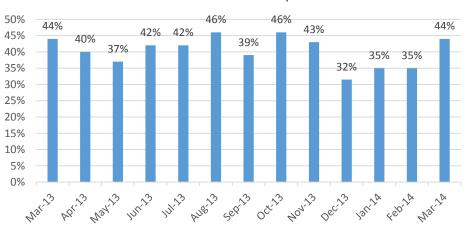
CTAC - March First Reviews



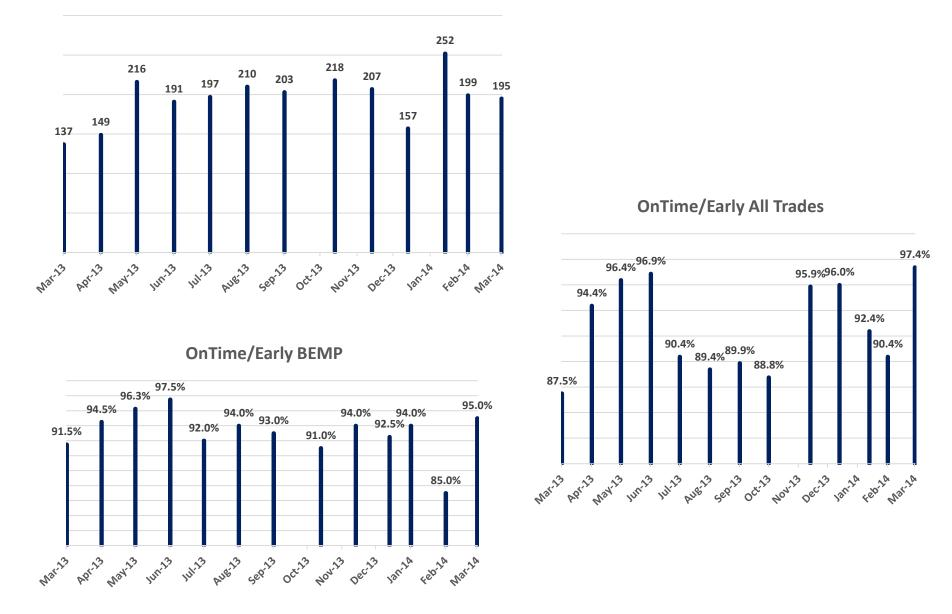


CTAC - March

CTAC - March % of On-Sch. & Express



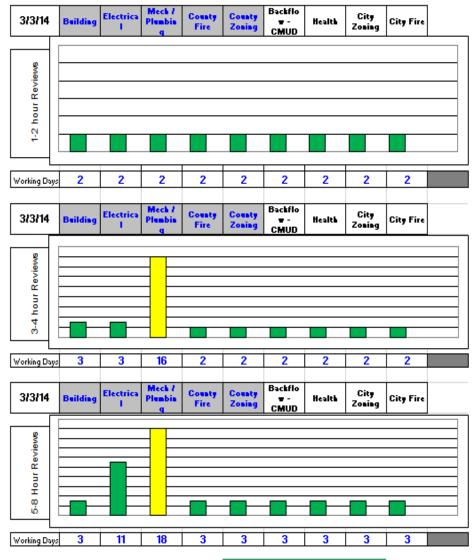
### **OnSchedule 1st Reviews**



### March 3, 2014

#### March 3, 2014

### Plan Review Lead Times for OnSchedule Review

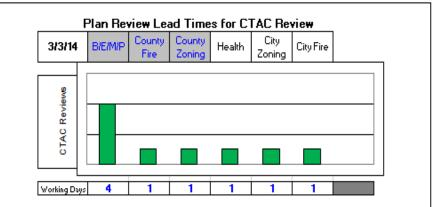


Green: Booking Lead Times within 2 weeks (10 – 14 work days = The Goal) Yellow: Booking Lead Times within 3-4 wee (15 – 20 work days) Red: Booking Lead Times exceeds 4 weeks (21 work days or greater)

All booking lead times indicated are a snapshot in time on the date specified. The actual booking lead time may vary on the day you submit the OnSchedule Application.



Appointments are typically determined by the furthest lead time. For Example: If MP is 11 days, the project's appointment will be set at approximately 11 days.



Green: Review Turnaround Times are within CTAC goal of 5 days or less Red: Review Turnaround Times exceed CTAC goal of 5 days or less