
SMALL BUSINESS ENTERPRISE UTILIZATION REPORT

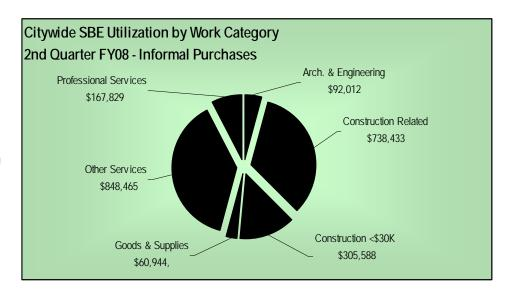
2nd Quarter FY2008



SBE Utilization

Citywide Informal Purchases

- \$18.65 million dollars in informal purchases (contracts under \$100,000) were analyzed during the second quarter of FY2008.
- \$2.21 million in informal purchases was spent with SBE firms during this quarter, a 1.8% Increase from the previous quarter.
- The City spent a total of \$11.05 million with SBE firms throughout Calendar Year 2007.



SBE Utilization

KBU Breakdown of Informal Purchases (contracts less than \$100,000)

KBU	SBE Goal (%)	2Q SBE Utilization (%)	2Q SBE Utilization (\$\$)	FY08 Utilization to Date (%)	FY08 Utilization to Date (\$\$)
Aviation	11.00 %	14.75 %	225,058	12.79 %	301,301
Budget & Evaluation	7.00 %	25.46 %	662	11.25 %	662
Business Support Services	4.00 %	0.46 %	8,852	0.48 %	20,252
Charlotte Area Transit System	4.00 %	4.95 %	44,083	4.02 %	62,814
Charlotte Dept. of Transportation	5.00 %	9.24 %	114,107	15.69 %	406,786
Charlotte-Mecklenburg Police Department	9.00 %	8 47%	77,164	9.92 %	174,136
Charlotte-Mecklenburg Utilities	9.00 %	16.41 %	1,039,397	17.48 %	2,105,442
City Attorney	1.00 %	2.36 %	2,506	1.67 %	2,852
City Clerk	1.00 %	0.00 %	-	0.00 %	-
City Manager's Office	10.00 %	5.73 %	872	4.73 %	1,051
Corporate Communications	3.00 %	0.65 %	630	0.48 %	862
Community Relations Committee	3.00 %	0.00 %	-	0.00 %	-
Customer Service / 311 Call Center	3.00 %	1.12 %	824	4.84 %	6,317
Economic Development	10.00 %	42.76 %	42,042	29.11 %	49,284
Internal Audit	21.00 %	30.53 %	38,334	38.03 %	69,930
Engineering & Property Management	12.00 %	12.48 %	342,943	12.81 %	682,851
Finance	7.00 %	25.59 %	63,532	25.44 %	101,064
Fire	5.00 %	4.18 %	33,351	4.47 %	74,730
Human Resources	4.00 %	3.19 %	3,300	2.03 %	3,300
Mayor/Council	10.00 %	33.67 %	3,597	11.05 %	4,912
Neighborhood Development	5.00 %	6.33 %	67,117	6.16 %	132,348
Planning	8.00 %	15.34 %	12,895	14.21 %	12,895
Solid Waste Services	7.00 %	41.31 %	92,005	39.86 %	195,018
Total		11.87 %	\$ 2,213,271	12.31 %	\$ 4,408,805

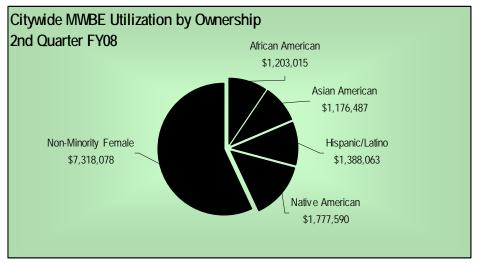
Citywide M/WBE Participation

Informal and Formal Purchases

\$84.06 million in informal and formal purchases were reviewed for the second quarter of FY08. Of this amount, \$12.86 million was spent with minority- and/or women-owned firms as "prime contractors". The FY08 M/WBE Citywide goal is to achieve the 80% availability percentage for each work category. The City met the Citywide MWBE goals in five of the six categories analyzed.

Work Category	2Q Utilization (\$)	Utilization (%)	Availability ¹	Disparity Index ²	Met Goal
Architectural & Engineering	\$ 762,544	9.19%	12.82 %	71.68	
Construction Less than \$30K	238,823	23.80 %	15.13 %	157.30	\checkmark
Construction Greater than \$30K	6,809,241	16.59 %	15.41 %	107.66	\checkmark
Goods & Supplies	1,505,290	11.35 %	6.70 %	169.40	\checkmark
Other Services	2,836,175	16.76 %	9.14 %	183.37	\checkmark
Professional Services	711,159	20.20 %	17.67 %	114.32	\checkmark
Total ³	\$12,863,233				

¹Based on MGT availability analysis from 1998-2002 Disparity Analysis ²The disparity index is a calculated ratio of utilization to availability ³Figures are rounded



Of the \$12.86 million spent with MWBE firms during the second quarter of FY2008, the City spent 57% with Non-Minority Females, 9% with African Americans, 9% with Asian Americans, 11% with Hispanic Americans, and 14% with Native Americans for informal and formal purchases.

FY08 Construction Subcontractor Utilization

For the second quarter of FY08, all five MWBE Ownership groups surpassed the goals for subcontractor utilization.

<u>Ownership</u>	2 <u>Q</u> Utilization (\$)	2 <u>0</u> Utilization (%)	Availability ¹	<u>Disparity</u> <u>Index</u>	Met Goal	Utilization to date (\$)
African American	\$ 943,113	4.35 %	2.91 %	149.50	✓	\$ 2,341,288
Asian American	83,522	0.39 %	0.23 %	169.57	✓	147,335
Hispanic American	275,273	1.27 %	0.50 %	254.01	✓	422,569
Native American	33,275	0.15 %	0.15 %	102.35	✓	51,634
Non-Minority Female	2,032,600	9.38 %	2.02 %	464.26	✓	3,550,496

SBE Utilization for all Formal Projects (Contracts over \$100,000)

By Work Category	FY08 2Q (\$)	YTD		
Architectural & Engineering	\$ 365,792	\$ 447,392		
Construction Related	279,324	526,290		
Goods & Supplies	_	_		
Other Services	19,650	377,555		
Professional Services	139,585	211,850		
Total Utilization	804,352	\$ 1,563,088		

By Ethnicity	FY08 2Q (\$)	YTD		
African American	\$ 239,825	\$ 258,788		
Asian American	60,402	97,865		
Hispanic American	10,091	268,627		
Non-Minority Female	145,221	448,965		
Non-Minority Male	348,812	488,842		
Total Utilization	804,352	\$ 1,563,088		

Small Business Enterprise (SBE) Participation — Private-Public Development Projects

During the course of FY2008, the Small Business Development Program has continued its scope of encouraging small, minority and women business participation on Private-Public projects. With the continuous pace of development in the Charlotte area, the City leveraged relationships with private developers on several high-profile projects including: EpiCentre, Wachovia First Street, Metropolitan and others. The City has an investment in these projects, and has thus established S/M/WBE (Small / Minority / Woman-Owned Business Enterprise) goals. Through December 31, 2007, these private developers have committed over \$36.6 million to S/M/WBEs, and have utilized over \$4.0 million with SBEs thus far.

Private-Public Development Projects SBE / MWBE Utilization

		S/MWBEs				SBEs only			١.	
Project Name	S/MBE Goal	Committed Amount (\$) ¹	%of Total Project	Paid to date Amount (\$)	%Utilized to date ²	Committed Amount (\$) ¹	%of Total Project	Paid to date Amount (\$)	%Utilized to date ²	Cumulative Participation ³
EpiCentre	10 %	\$2,788,159	8.27%	\$ 1,936,217	6.73%	\$1,474,765	5.13%	\$ 1,182,042	4.11%	N/A
Metropolitan ⁴	10 %	5	_	5,123,741	9.97%	_ 5	-	835,972	1.63%	N/A
Wachovia First Street	20 %	<u> </u>	_	22,299,514	17.91%	_ 5	_	638,947	0.50%	N/A
NASCAR Office Tower	12.5 %	<u> </u>	_	811,043	6.62%	-	_	192,705	1.57%	0.39%
NASCAR Hall of Fame	16 % 6	ı	_	_	_	\$5,594,576	4.25%	1,192,900	2.93%	0.91%

- 1 Committed Amounts provided represent dollars committed to date for each respective project.
- ² Utilized to date % is a calculation of (Amount paid to date just to S/MBEs) divided by (Total amount paid to all contractors to date)
- ³ Cumulative Participation reflects a "running-tally" percentage of entire project value
- ⁴ Amounts listed are for the period ending June 30, 2007
- ⁵ Numbers provided to the City for the Metropolitan, Wachovia & NASCAR Office Tower projects represent only payments to date, not committed totals
- ⁶ The NASCAR Hall of Fame Project has an SBE goal only.



City of Charlotte Small Business Development Program 600 East Fourth Street, Suite 138 Charlotte, NC 28202