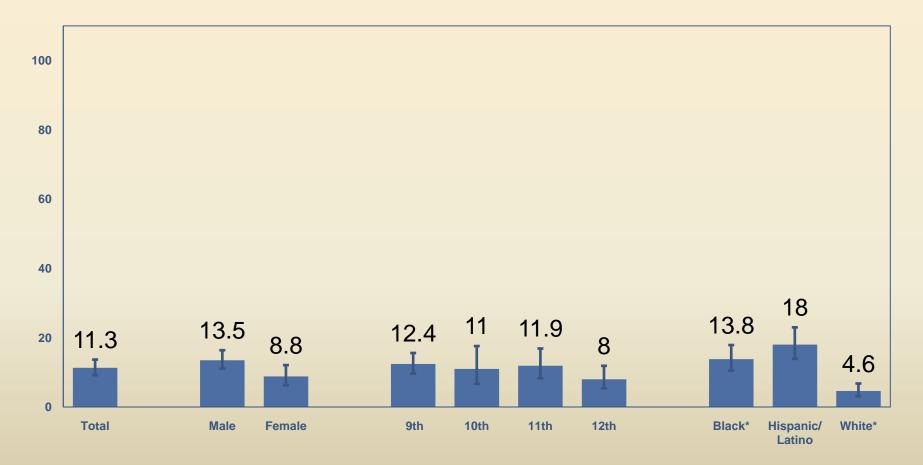
### **Charlotte-Mecklenburg County High School Survey**

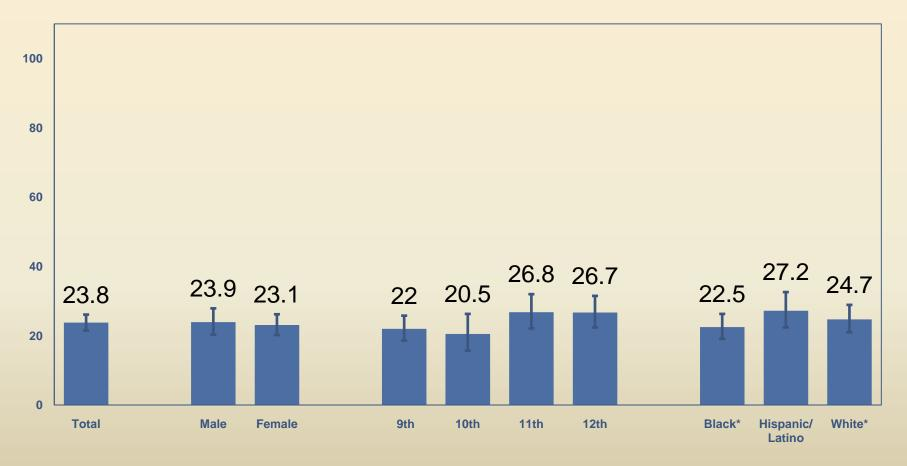
Percentage of students who never or rarely wore a seat belt when riding in a car driven by someone else



Q9 - Weighted Data \*Non-Hispanic.

### **Charlotte-Mecklenburg County High School Survey**

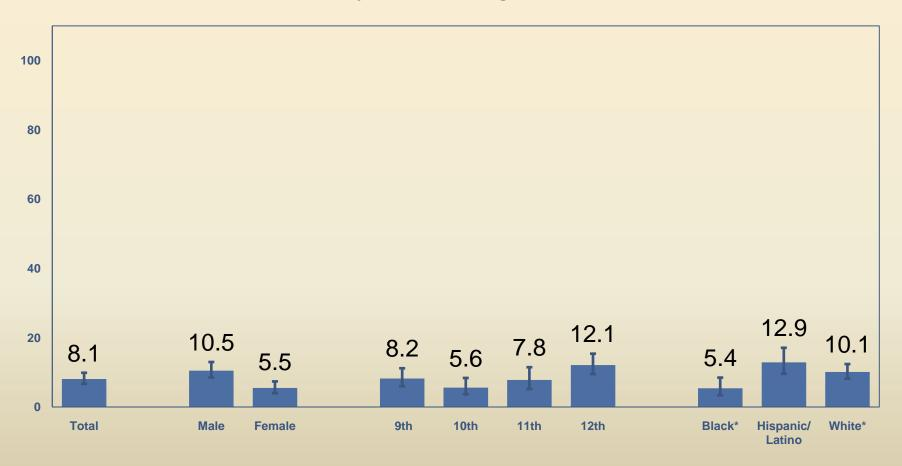
Percentage of students who rode one or more times during the past 30 days in a car or other vehicle driven by someone who had been drinking alcohol



Q10 - Weighted Data \*Non-Hispanic.

### **Charlotte-Mecklenburg County High School Survey**

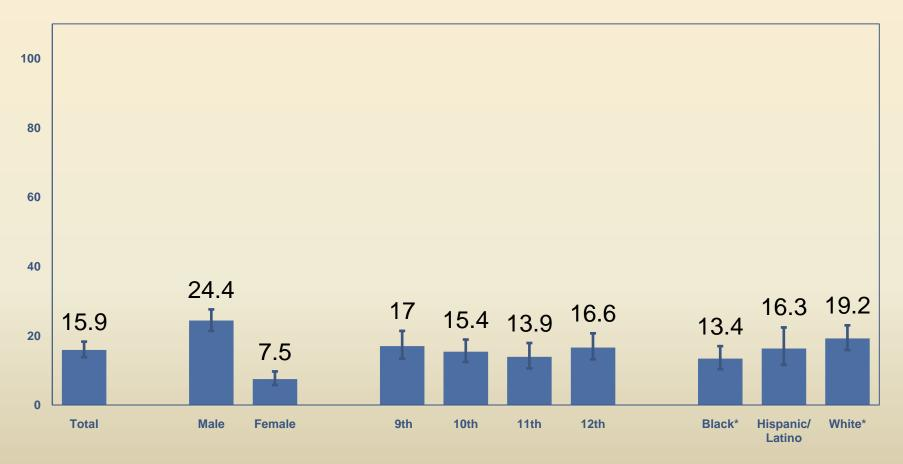
Percentage of students who drove a car or other vehicle one or more times during the past 30 days when they had been drinking alcohol



Q11 - Weighted Data \*Non-Hispanic.

### **Charlotte-Mecklenburg County High School Survey**

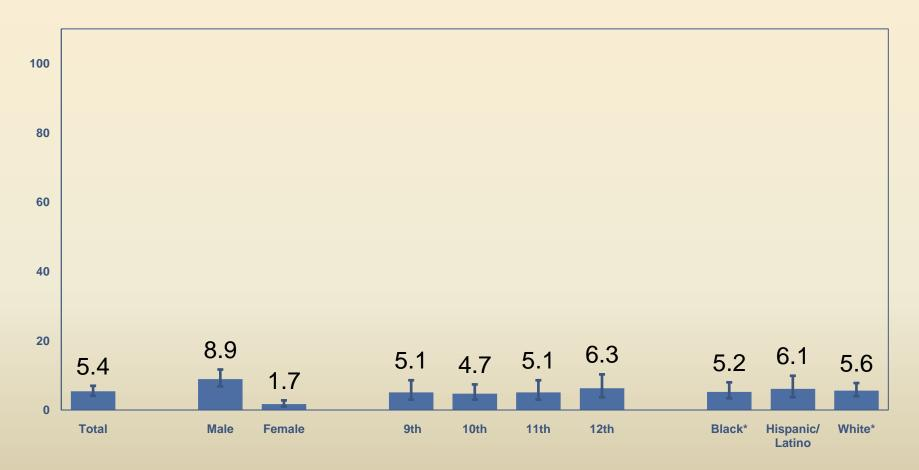
Percentage of students who carried a weapon such as a gun, knife, or club on one or more of the past 30 days



Q12 - Weighted Data \*Non-Hispanic.

#### **Charlotte-Mecklenburg County High School Survey**


Percentage of students who carried a gun on one or more of the past 30 days



Q13 - Weighted Data \*Non-Hispanic.

### **Charlotte-Mecklenburg County High School Survey**


Percentage of students who carried a weapon such as a gun, knife, or club on school property on one or more of the past 30 days



Q14 - Weighted Data \*Non-Hispanic.

### **Charlotte-Mecklenburg County High School Survey**

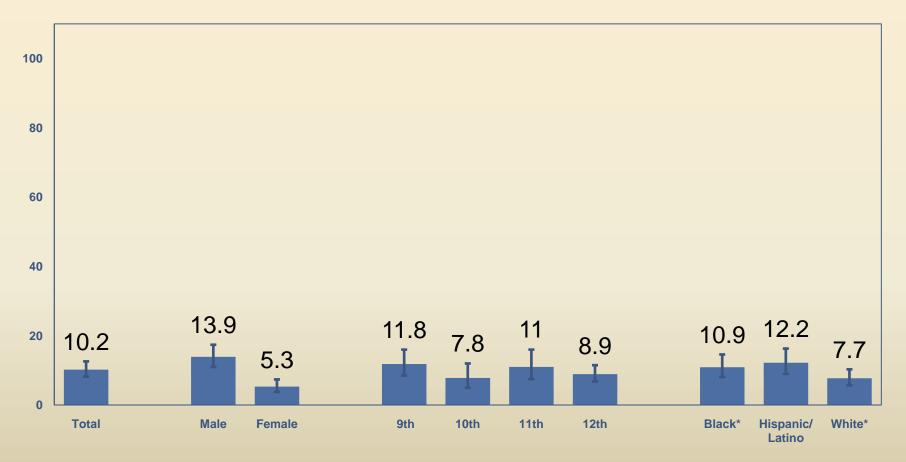
Percentage of students who did not go to school on one or more of the past 30 days because they felt they would be unsafe at school or on their way to or from school



Q15 - Weighted Data \*Non-Hispanic.

### **Charlotte-Mecklenburg County High School Survey**

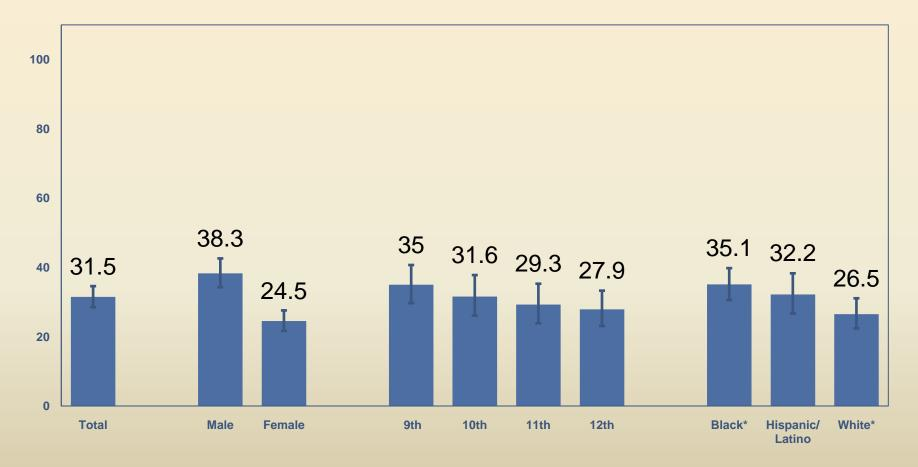
Percentage of students who had been threatened or injured with a weapon such as a gun, knife, or club on school property one or more times during the past 12 months



Q16 - Weighted Data \*Non-Hispanic.

### **Charlotte-Mecklenburg County High School Survey**


Percentage of students who were in a physical fight one or more times during the past 12 months



Q17 - Weighted Data \*Non-Hispanic.

### **Charlotte-Mecklenburg County High School Survey**

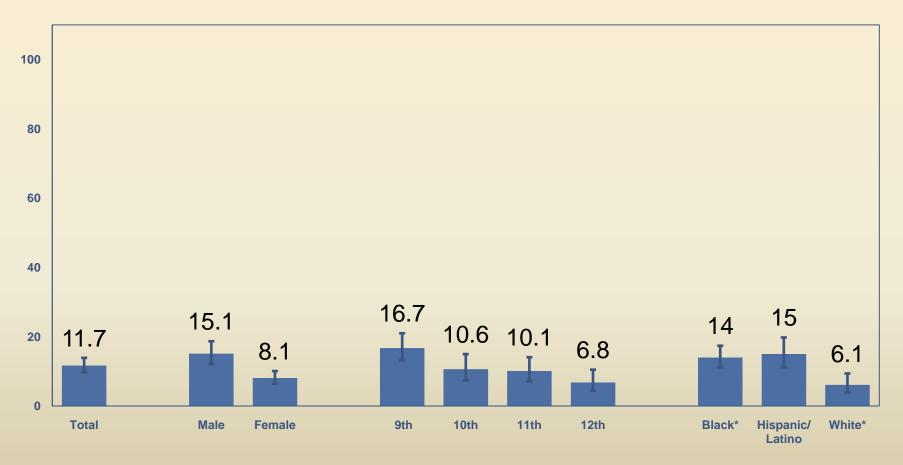
Percentage of students who were in a physical fight one or more times during the past 12 months in which they were injured and had to be treated by a doctor or nurse



Q18 - Weighted Data \*Non-Hispanic.

### **Charlotte-Mecklenburg County High School Survey**

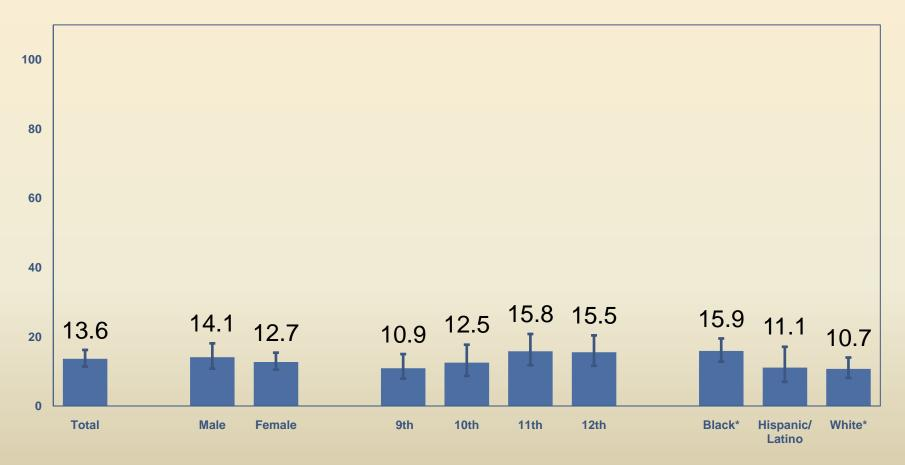
Percentage of students who were in a physical fight on school property one or more times during the past 12 months



Q19 - Weighted Data \*Non-Hispanic.

#### **Charlotte-Mecklenburg County High School Survey**

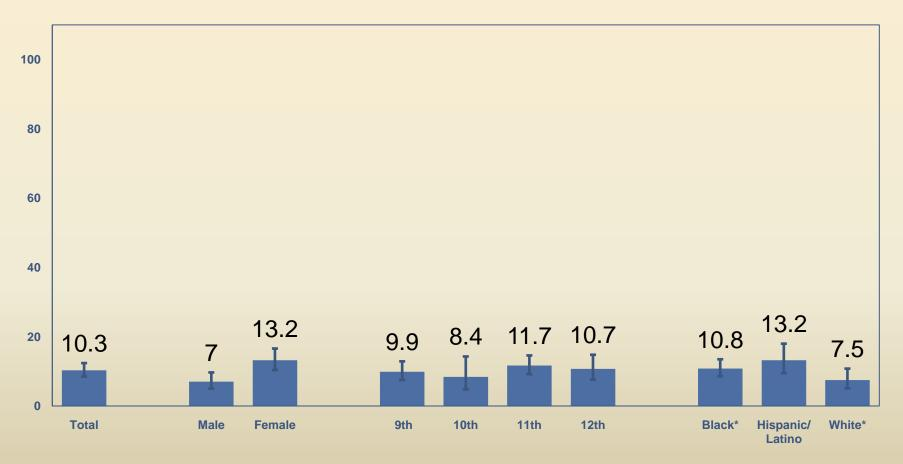
Percentage of students who were ever hit, slapped, or physically hurt on purpose by their boyfriend or girlfriend during the past 12 months



Q20 - Weighted Data \*Non-Hispanic.

### **Charlotte-Mecklenburg County High School Survey**

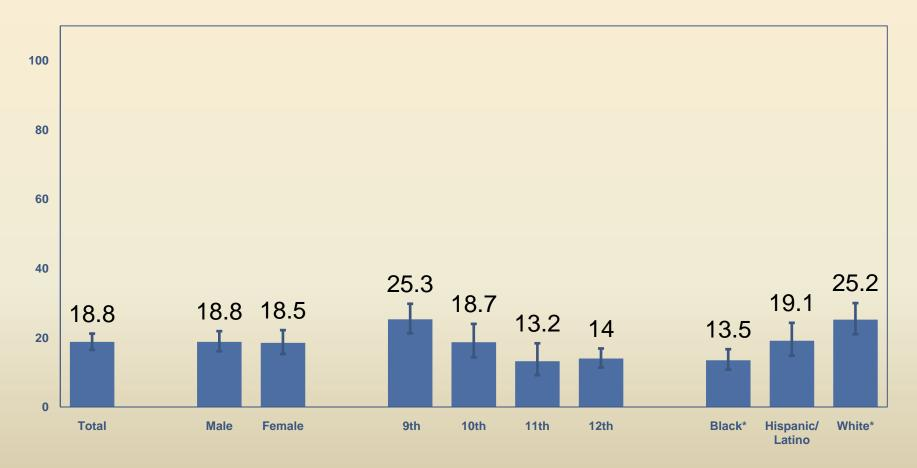
Percentage of students who had ever been physically forced to have sexual intercourse when they did not want to



Q21 - Weighted Data \*Non-Hispanic.

### **Charlotte-Mecklenburg County High School Survey**

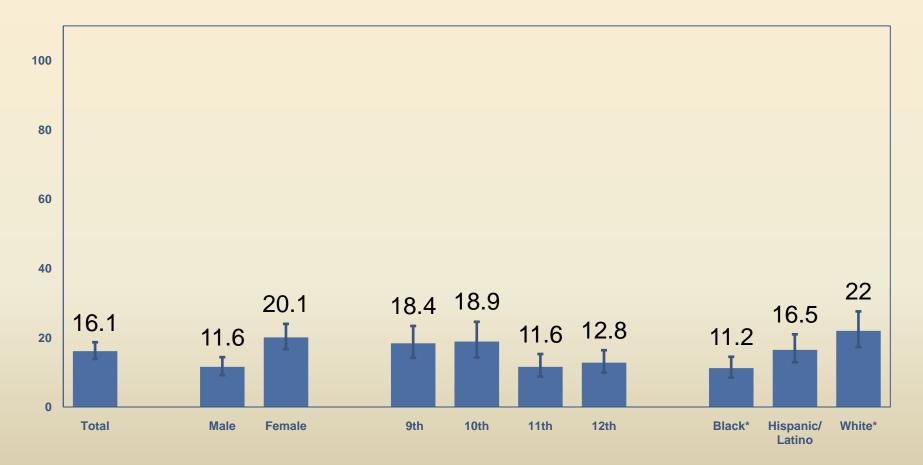
Percentage of students who had ever been bullied on school property during the past 12 months



Q22 - Weighted Data \*Non-Hispanic.

### **Charlotte-Mecklenburg County High School Survey**

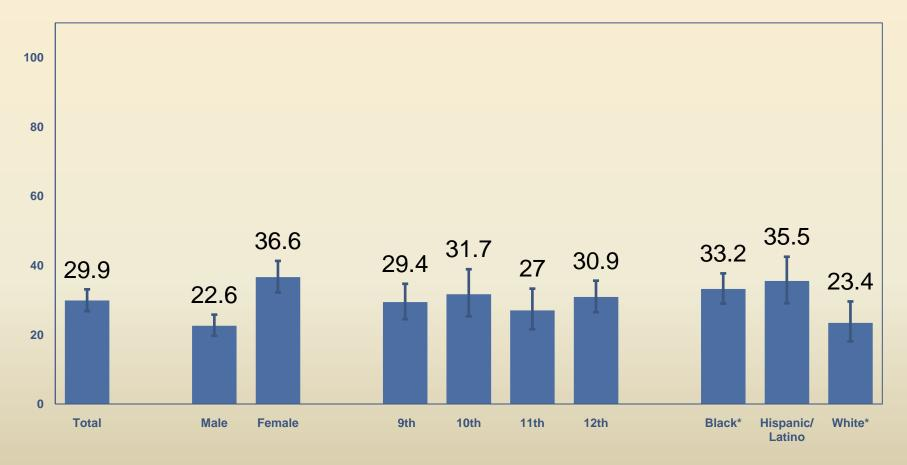
Percentage of students who had ever been electronically bullied during the past 12 months



Q23 - Weighted Data \*Non-Hispanic.

### **Charlotte-Mecklenburg County High School Survey**

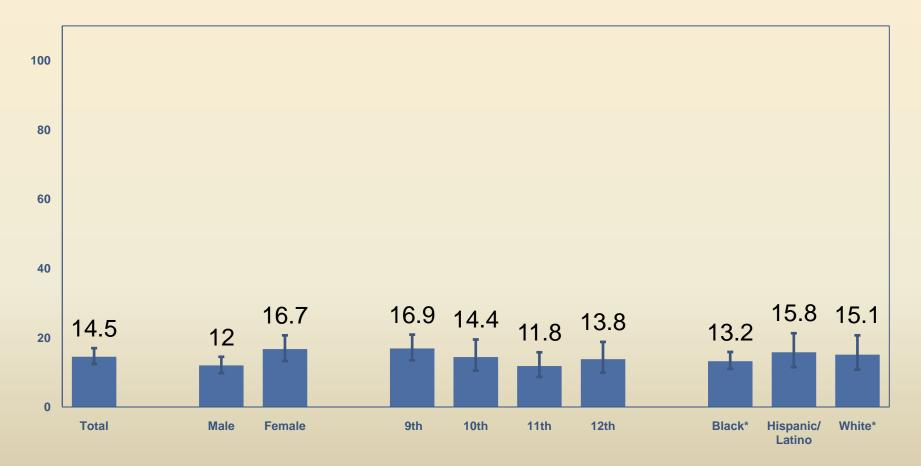
Percentage of students who felt so sad or hopeless almost every day for two weeks or more in a row that they stopped doing some usual activities during the past 12 months



Q24 - Weighted Data \*Non-Hispanic.

### **Charlotte-Mecklenburg County High School Survey**

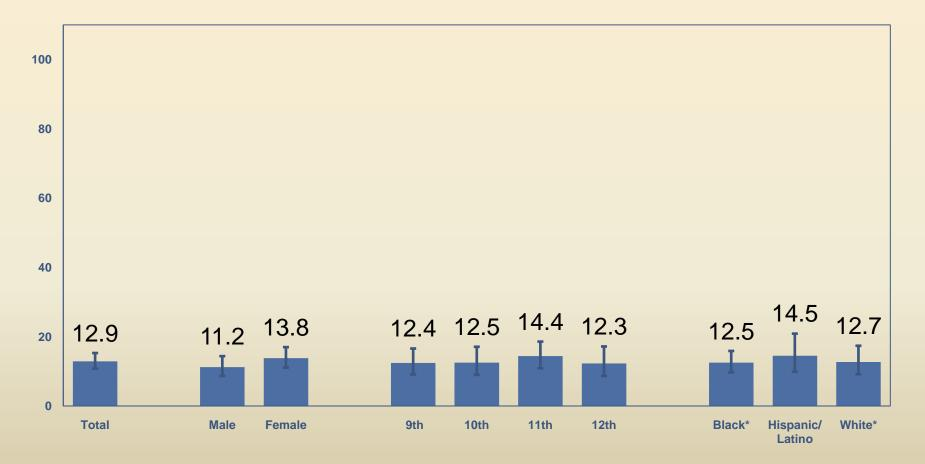
Percentage of students who seriously considered attempting suicide during the past 12 months



Q25 - Weighted Data \*Non-Hispanic.

### **Charlotte-Mecklenburg County High School Survey**

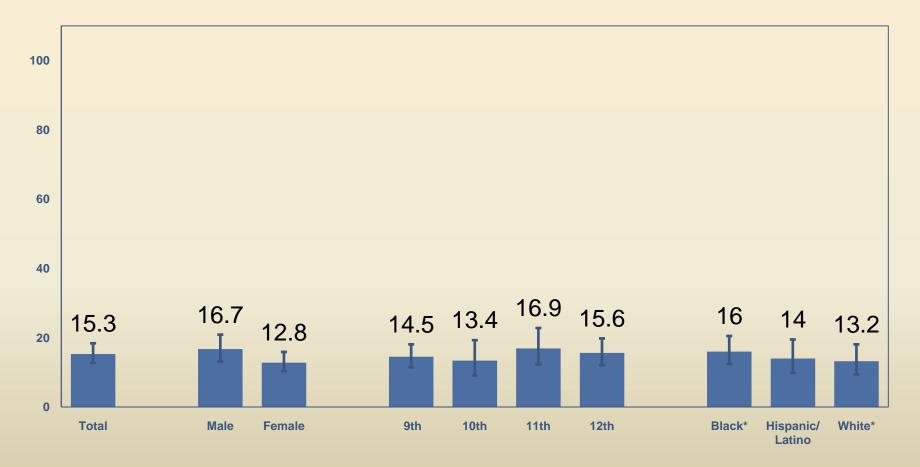
Percentage of students who made a plan about how they would attempt suicide during the past 12 months



Q26 - Weighted Data \*Non-Hispanic.

### **Charlotte-Mecklenburg County High School Survey**

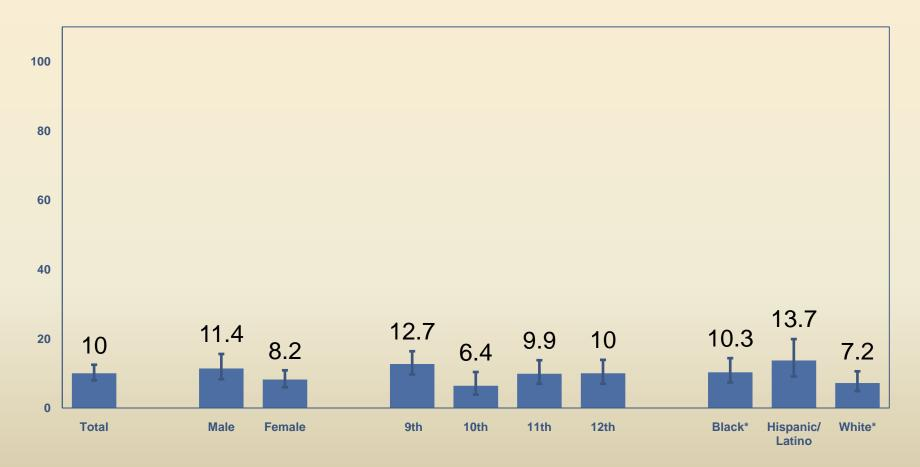
Percentage of students who actually attempted suicide one or more times during the past 12 months



Q27 - Weighted Data \*Non-Hispanic.

### **Charlotte-Mecklenburg County High School Survey**

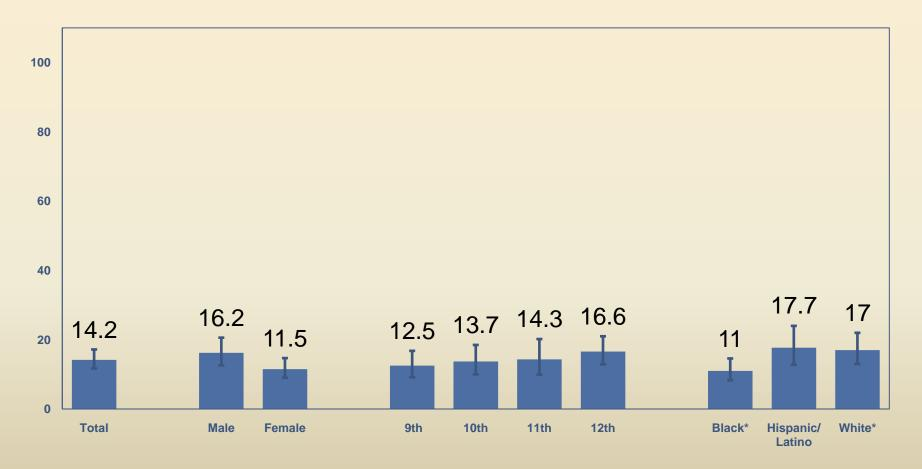
Percentage of students who smoked a whole cigarette for the first time before age 13 years



Q30 - Weighted Data \*Non-Hispanic.

### **Charlotte-Mecklenburg County High School Survey**

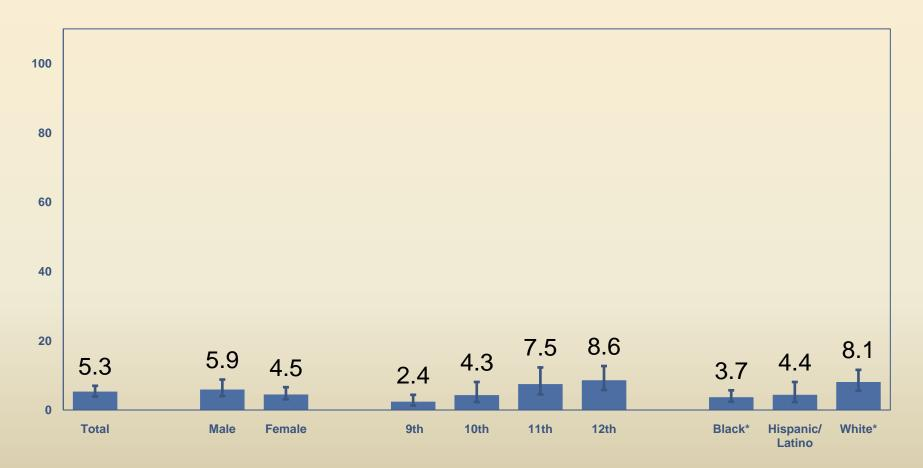
Percentage of students who smoked cigarettes on one or more of the past 30 days



Q31 - Weighted Data \*Non-Hispanic.

#### **Charlotte-Mecklenburg County High School Survey**

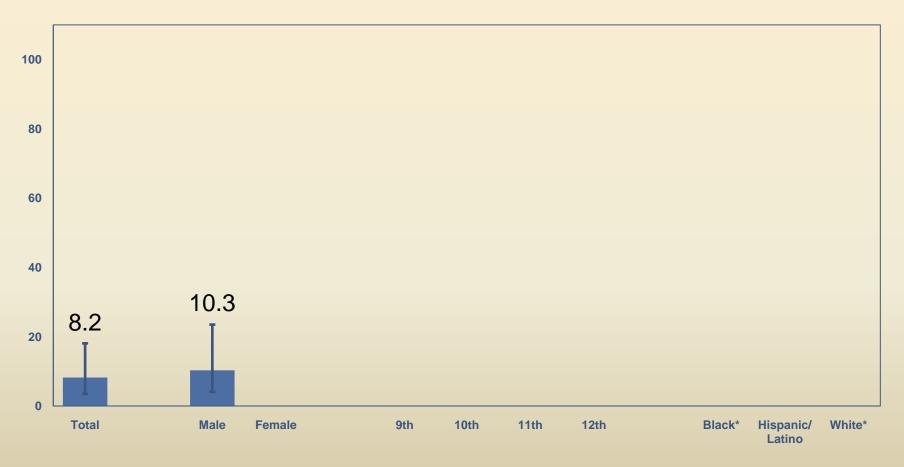
Percentage of students who smoked cigarettes on 20 or more of the past 30 days



QNFRCIG - Weighted Data \*Non-Hispanic.

### **Charlotte-Mecklenburg County High School Survey**

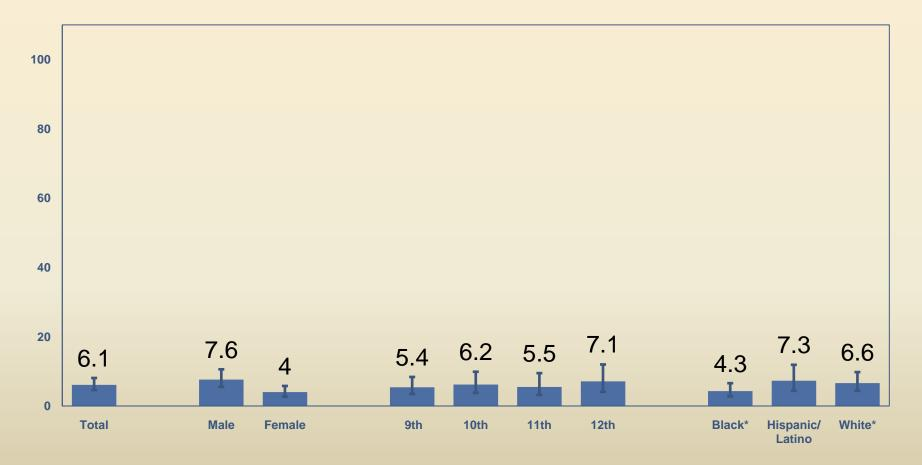
Among students who reported current cigarette use, the percentage who smoked more than 10 cigarettes per day on the days they smoked during the past 30 days



Q32 - Weighted Data \*Non-Hispanic. Missing bars indicate less than 100 students in the subgroup.

### **Charlotte-Mecklenburg County High School Survey**

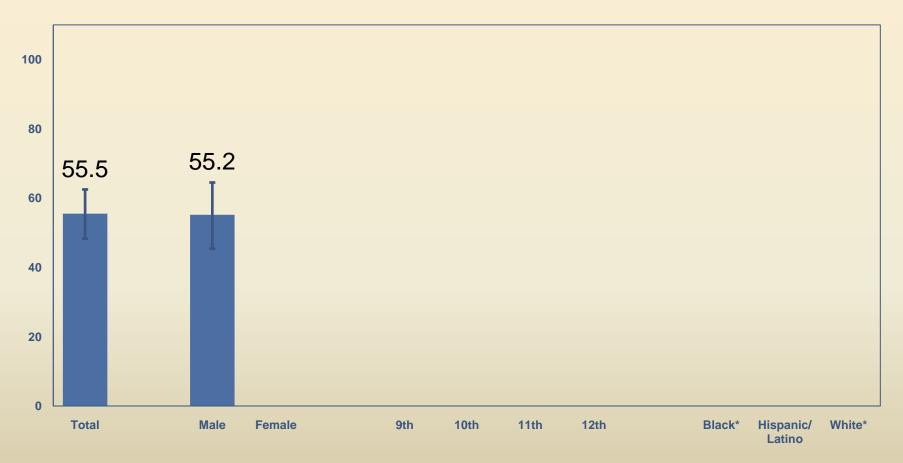
Percentage of students who smoked cigarettes on school property on one or more of the past 30 days



Q34 - Weighted Data \*Non-Hispanic.

### **Charlotte-Mecklenburg County High School Survey**

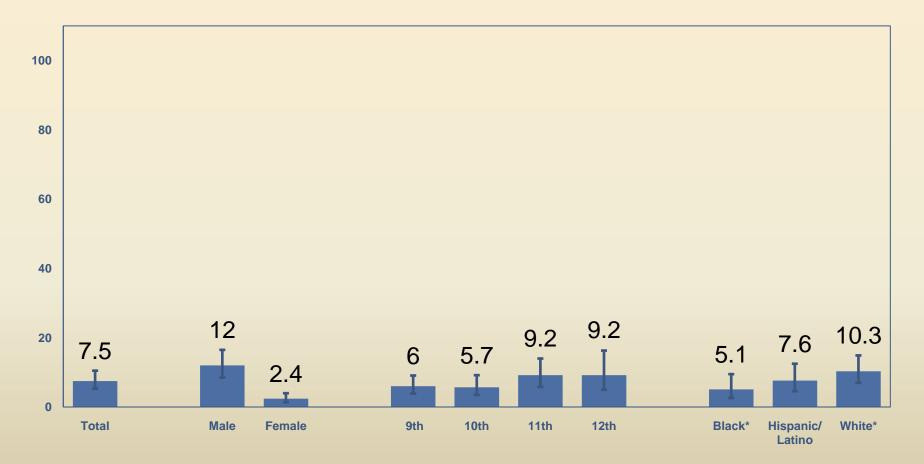
Among students who reported current cigarette use, the percentage who ever tried to quit smoking cigarettes during the past 12 months



Q36 - Weighted Data \*Non-Hispanic. Missing bars indicate less than 100 students in the subgroup.

### **Charlotte-Mecklenburg County High School Survey**

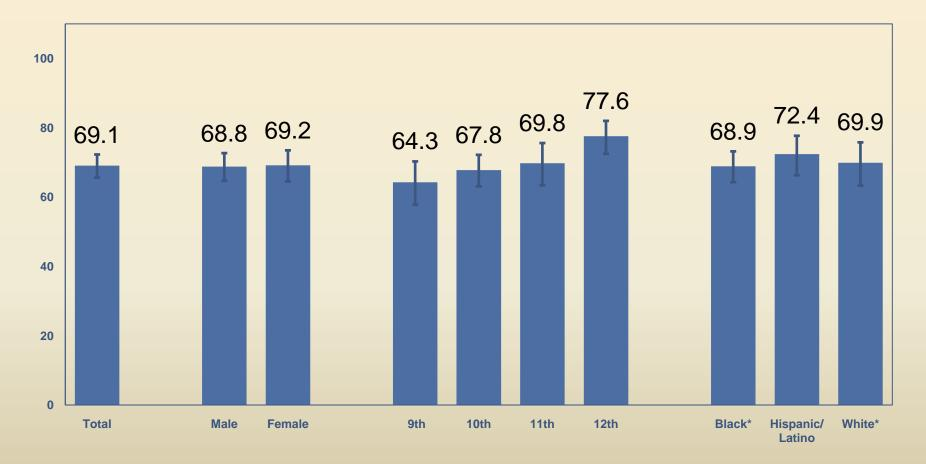
Percentage of students who used chewing tobacco, snuff, or dip on one or more of the past 30 days



Q37 - Weighted Data \*Non-Hispanic.

### **Charlotte-Mecklenburg County High School Survey**

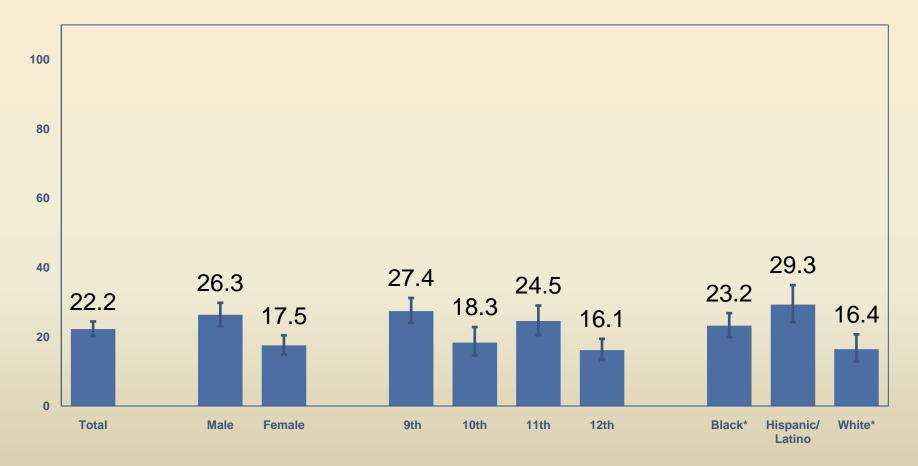
Percentage of students who had at least one drink of alcohol on one or more days during their life



Q40 - Weighted Data \*Non-Hispanic.

### **Charlotte-Mecklenburg County High School Survey**

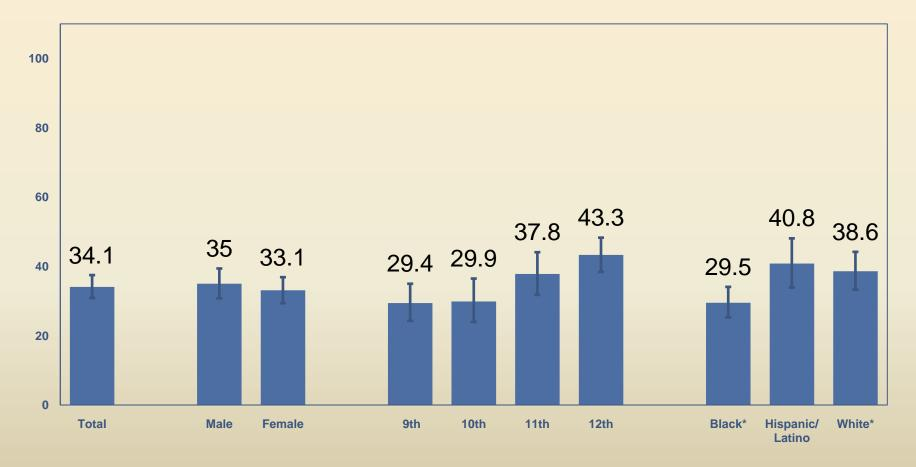
Percentage of students who had their first drink of alcohol other than a few sips before age 13 years



Q41 - Weighted Data \*Non-Hispanic.

### **Charlotte-Mecklenburg County High School Survey**

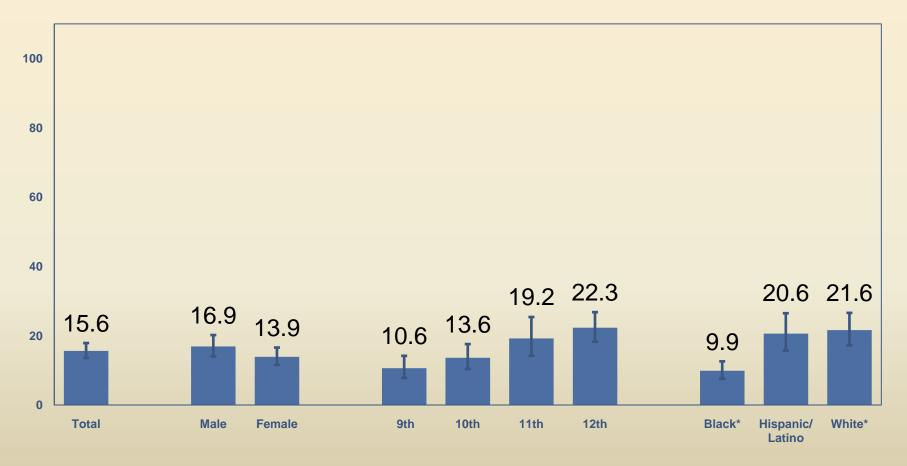
Percentage of students who had at least one drink of alcohol on one or more of the past 30 days



Q42 - Weighted Data \*Non-Hispanic.

### **Charlotte-Mecklenburg County High School Survey**

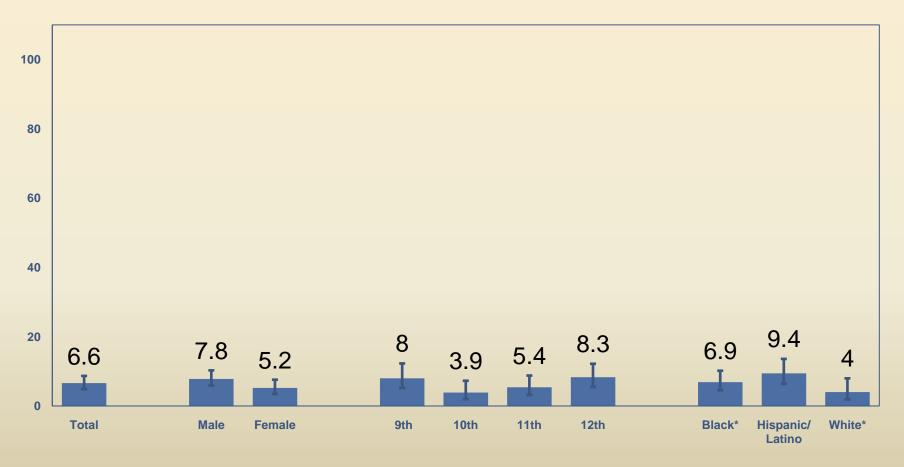
Percentage of students who had five or more drinks of alcohol in a row, that is, within a couple of hours, on one or more of the past 30 days



Q43 - Weighted Data \*Non-Hispanic.

### **Charlotte-Mecklenburg County High School Survey**

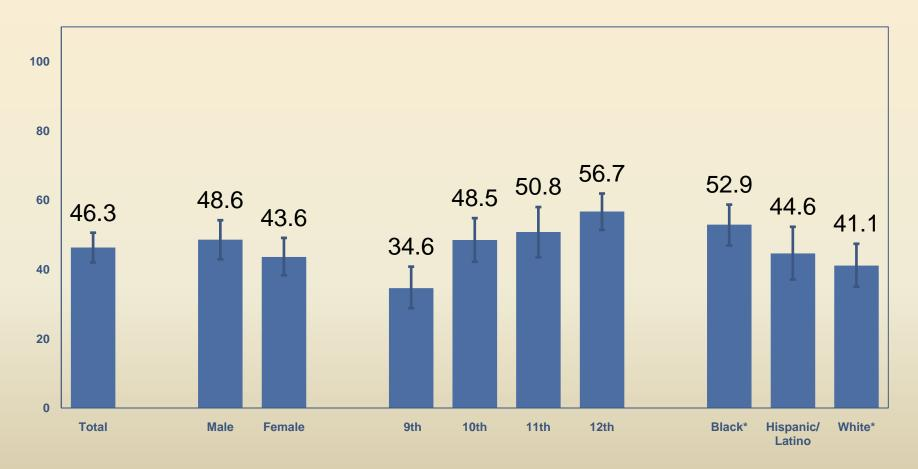
Percentage of students who had at least one drink of alcohol on school property on one or more of the past 30 days



Q45 - Weighted Data \*Non-Hispanic.

### **Charlotte-Mecklenburg County High School Survey**

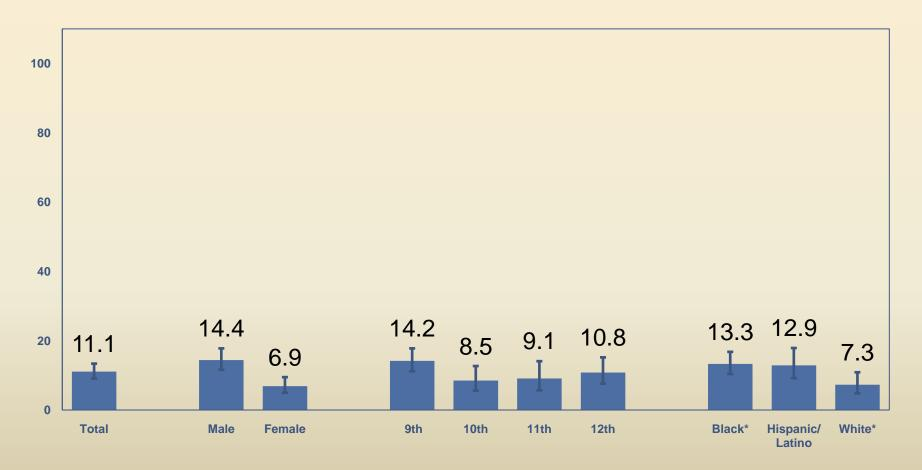
Percentage of students who used marijuana one or more times during their life



Q46 - Weighted Data \*Non-Hispanic.

#### **Charlotte-Mecklenburg County High School Survey**

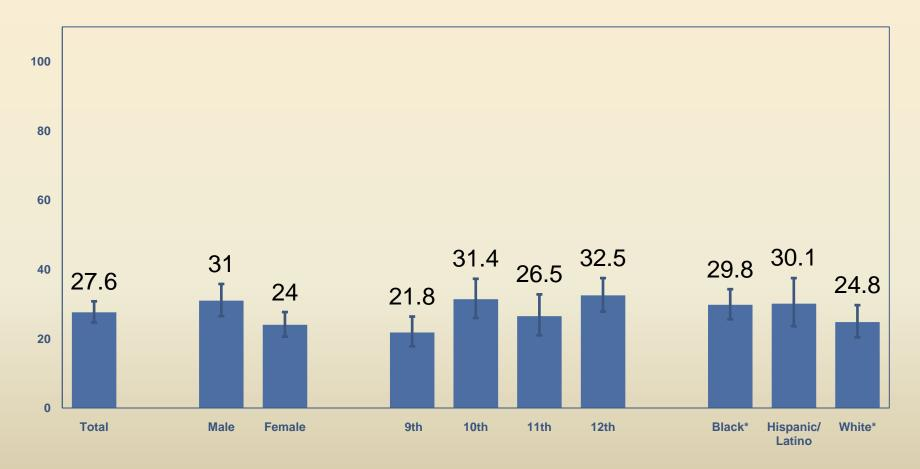
Percentage of students who tried marijuana for the first time before age 13 years



Q47 - Weighted Data \*Non-Hispanic.

### **Charlotte-Mecklenburg County High School Survey**

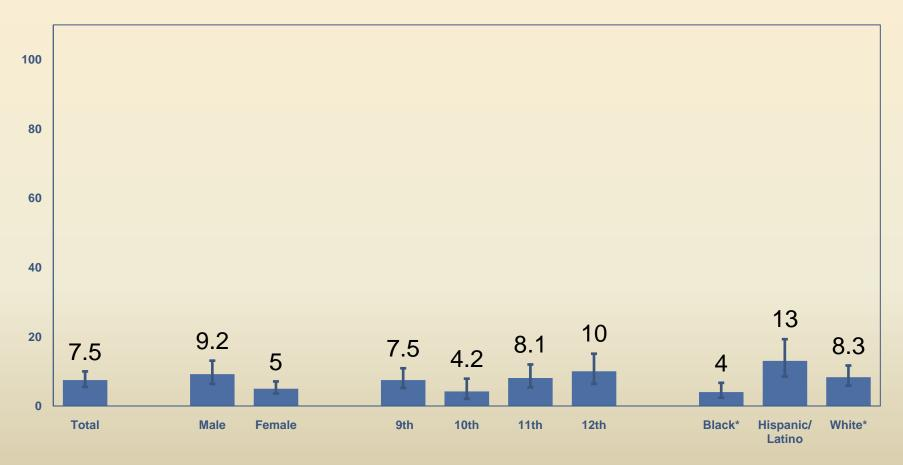
Percentage of students who used marijuana one or more times during the past 30 days



Q48 - Weighted Data \*Non-Hispanic.

### **Charlotte-Mecklenburg County High School Survey**

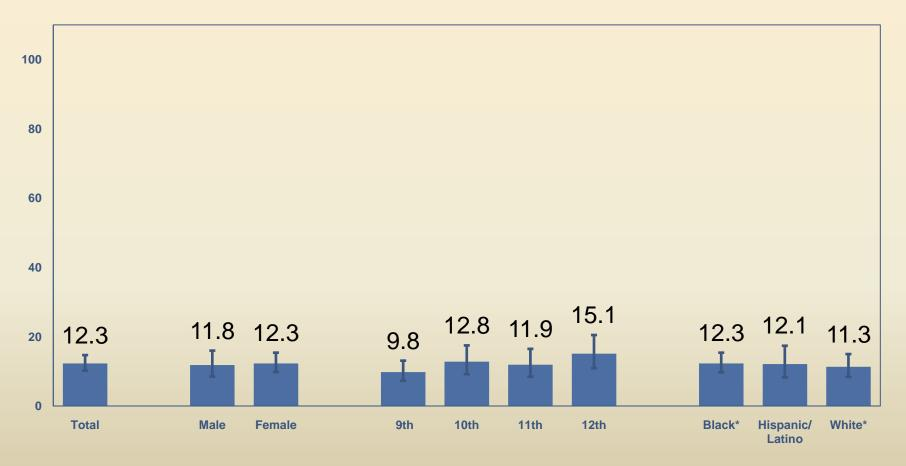
Percentage of students who used any form of cocaine, including powder, crack, or freebase one or more times during their life



Q50 - Weighted Data \*Non-Hispanic.

### **Charlotte-Mecklenburg County High School Survey**

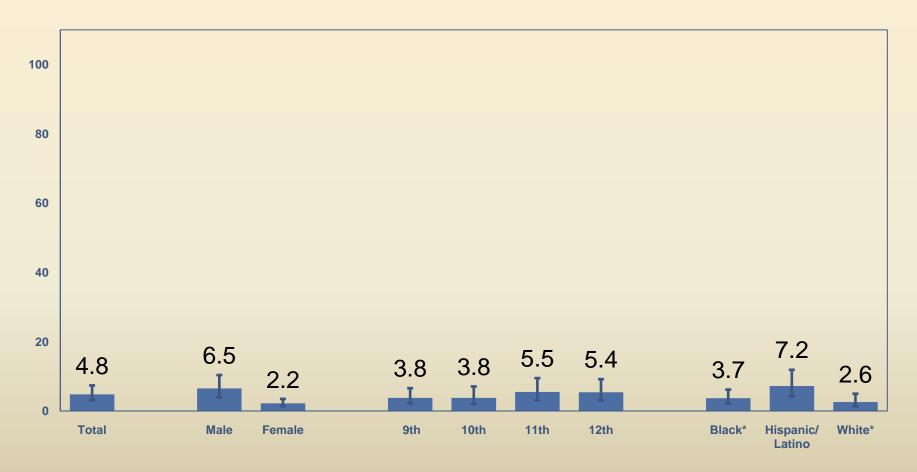
Percentage of students who sniffed glue, breathed the contents of aerosol spray cans, or inhaled any paints or sprays to get high one or more times during their life



Q52 - Weighted Data \*Non-Hispanic.

### **Charlotte-Mecklenburg County High School Survey**


Percentage of students who used heroin one or more times during their life



Q53 - Weighted Data \*Non-Hispanic.

### **Charlotte-Mecklenburg County High School Survey**

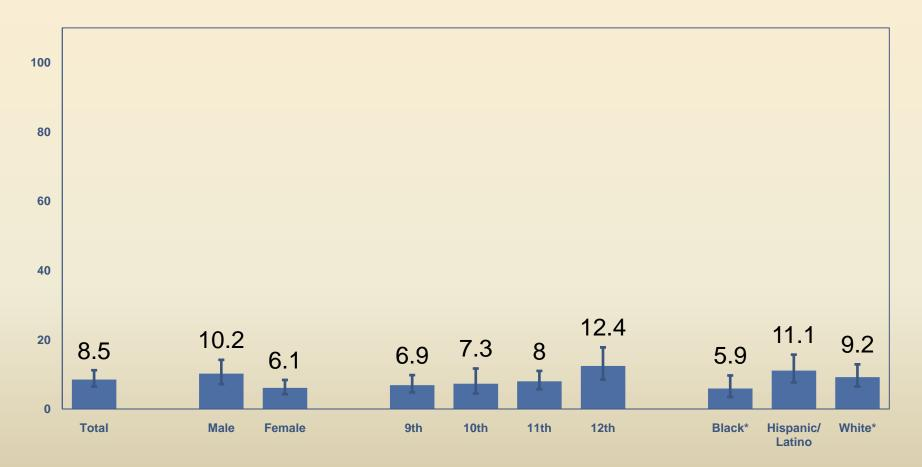
Percentage of students who used methamphetamines one or more times during their life



Q54 - Weighted Data \*Non-Hispanic.

#### **Charlotte-Mecklenburg County High School Survey**

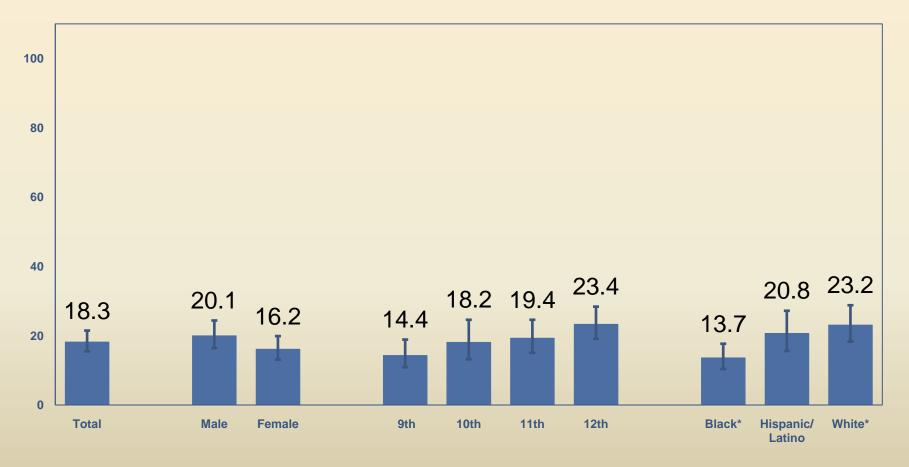
Percentage of students who used ecstasy one or more times during their life



Q55 - Weighted Data \*Non-Hispanic.

### **Charlotte-Mecklenburg County High School Survey**

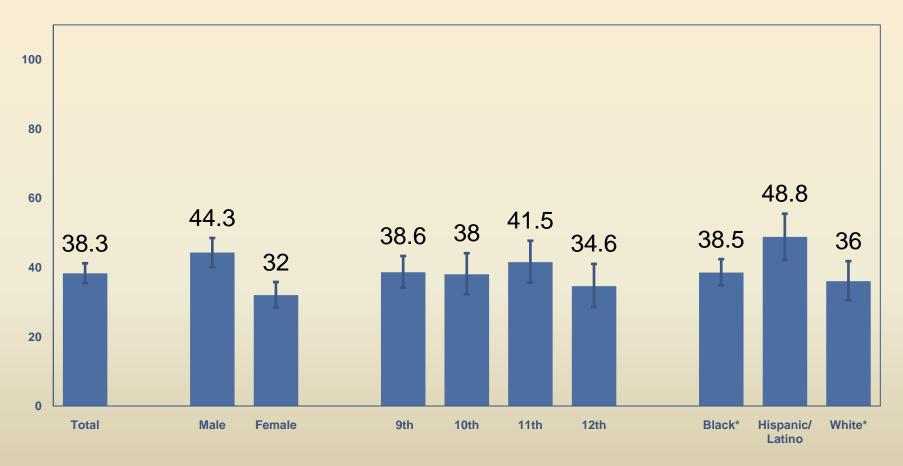
Percentage of students who have taken a prescription drug (such as OxyContin, Percocet, Vicodin, codeine, Adderall, Ritalin, or Xanax) without a doctor's prescription one or more times during their life



Q57 - Weighted Data \*Non-Hispanic.

### **Charlotte-Mecklenburg County High School Survey**

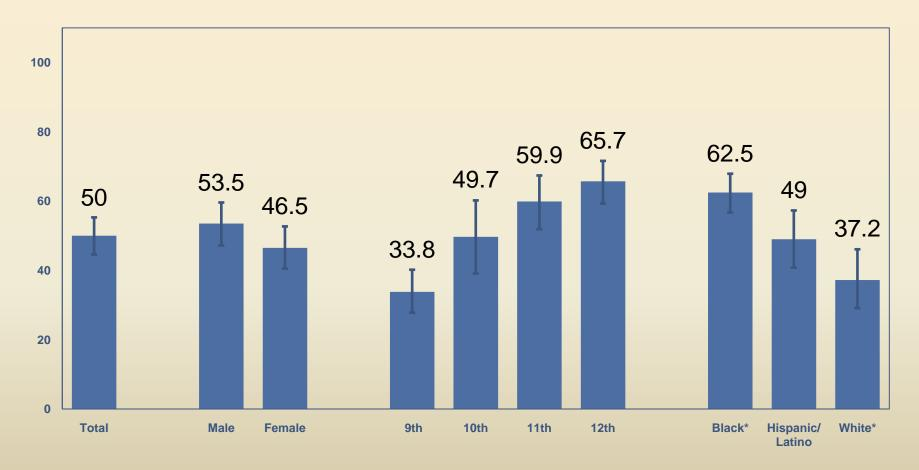
Percentage of students who were offered, sold, or given an illegal drug by someone on school property during the past 12 months



Q59 - Weighted Data \*Non-Hispanic.

### **Charlotte-Mecklenburg County High School Survey**

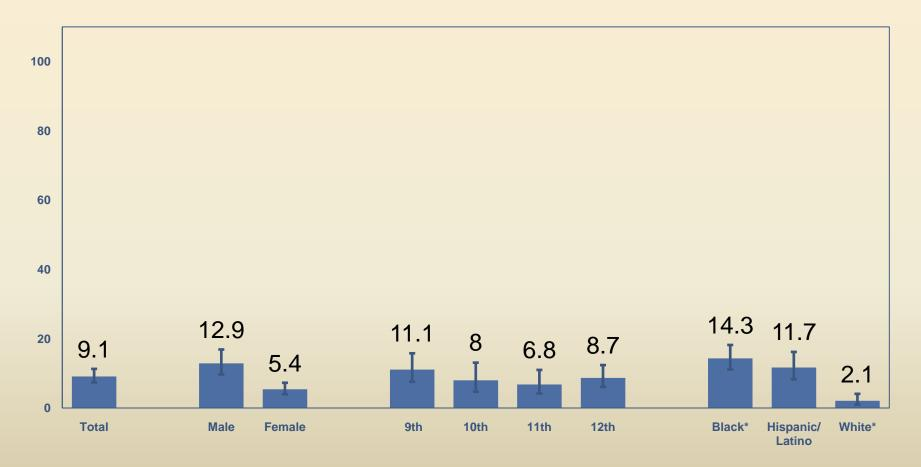
Percentage of students who ever had sexual intercourse



Q60 - Weighted Data \*Non-Hispanic.

### **Charlotte-Mecklenburg County High School Survey**

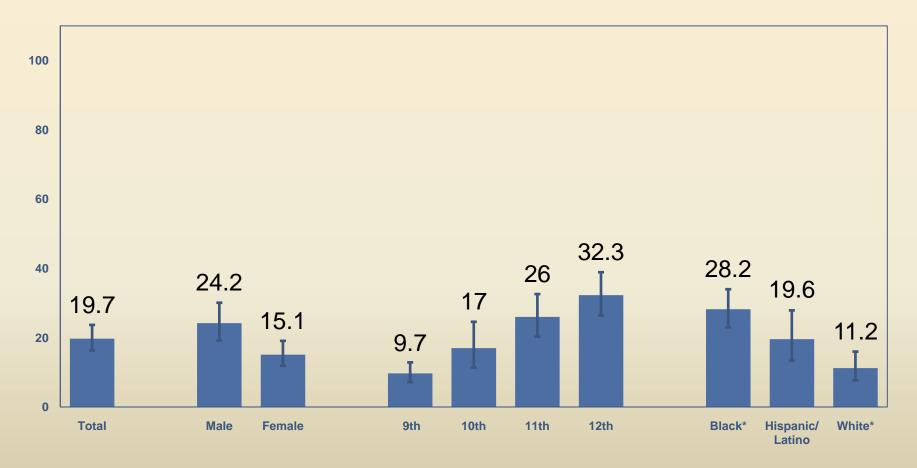
Percentage of students who had sexual intercourse for the first time before age 13 years



Q61 - Weighted Data \*Non-Hispanic.

### **Charlotte-Mecklenburg County High School Survey**

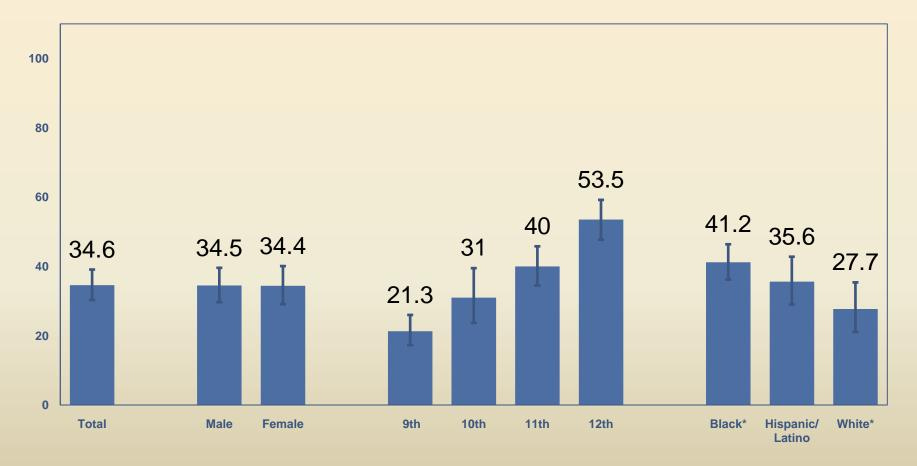
Percentage of students who had sexual intercourse with four or more people during their life



Q62 - Weighted Data \*Non-Hispanic.

### **Charlotte-Mecklenburg County High School Survey**

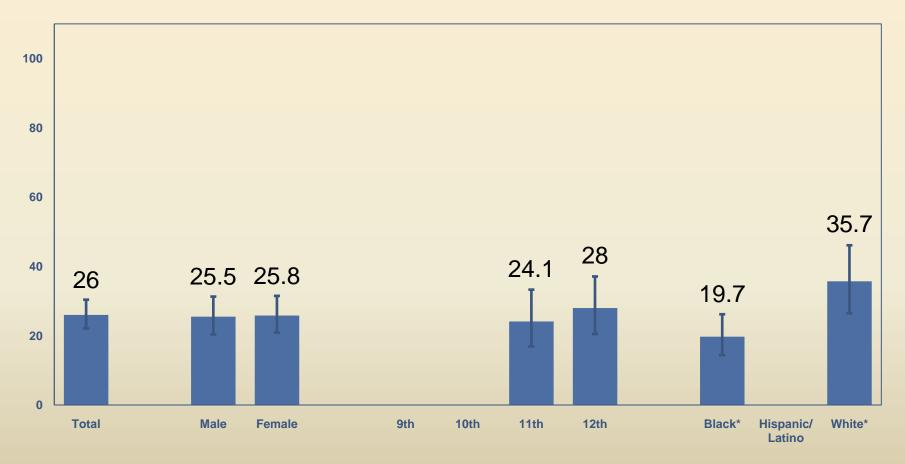
Percentage of students who had sexual intercourse with one or more people during the past three months



Q63 - Weighted Data \*Non-Hispanic.

### **Charlotte-Mecklenburg County High School Survey**

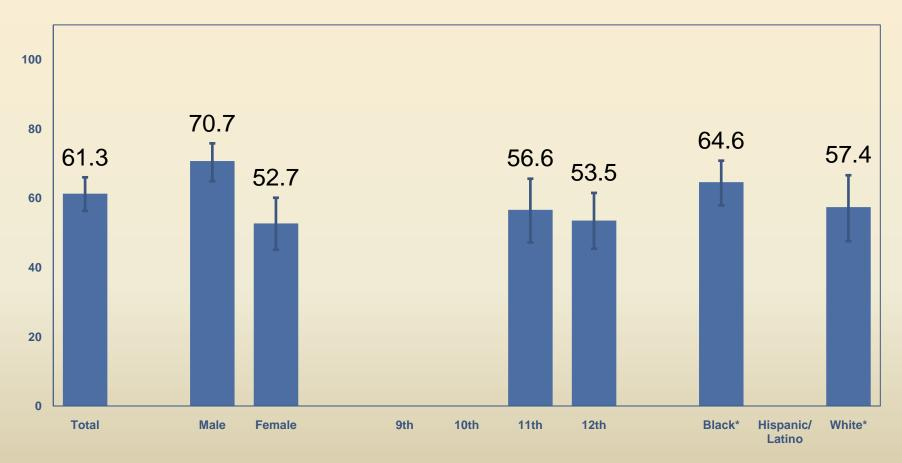
Among students who had sexual intercourse during the past three months, the percentage who drank alcohol or used drugs before last sexual intercourse



Q64 - Weighted Data \*Non-Hispanic. Missing bars indicate less than 100 students in the subgroup.

#### **Charlotte-Mecklenburg County High School Survey**

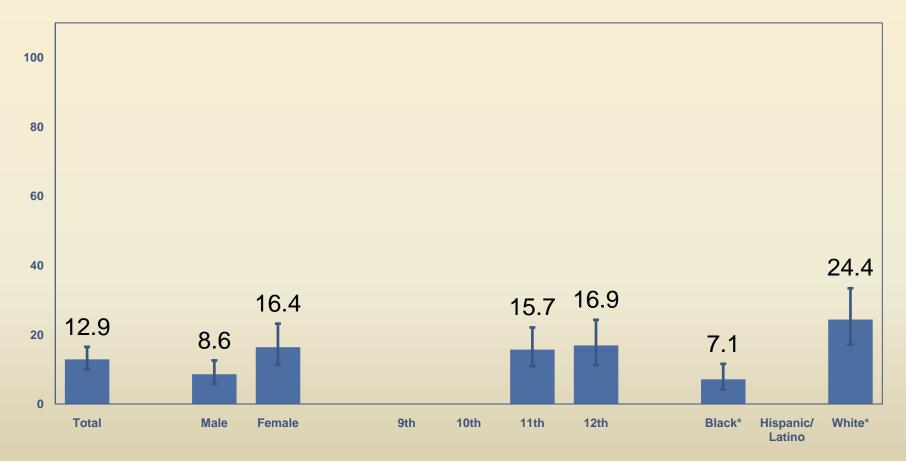
Among students who had sexual intercourse during the past three months, the percentage who used a condom during last sexual intercourse



Q65 - Weighted Data \*Non-Hispanic. Missing bars indicate less than 100 students in the subgroup.

### **Charlotte-Mecklenburg County High School Survey**

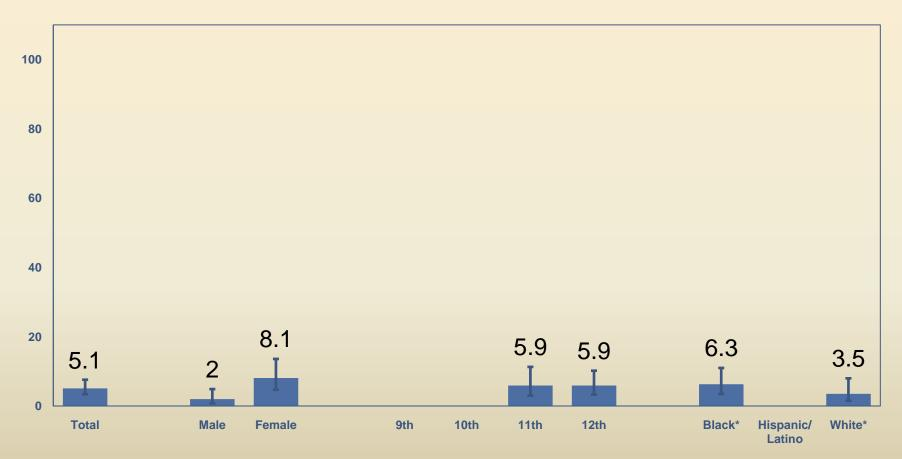
Among students who had sexual intercourse during the past three months, the percentage who used birth control pills to prevent pregnancy before last sexual intercourse



Q66 - Weighted Data \*Non-Hispanic. Missing bars indicate less than 100 students in the subgroup.

### **Charlotte-Mecklenburg County High School Survey**

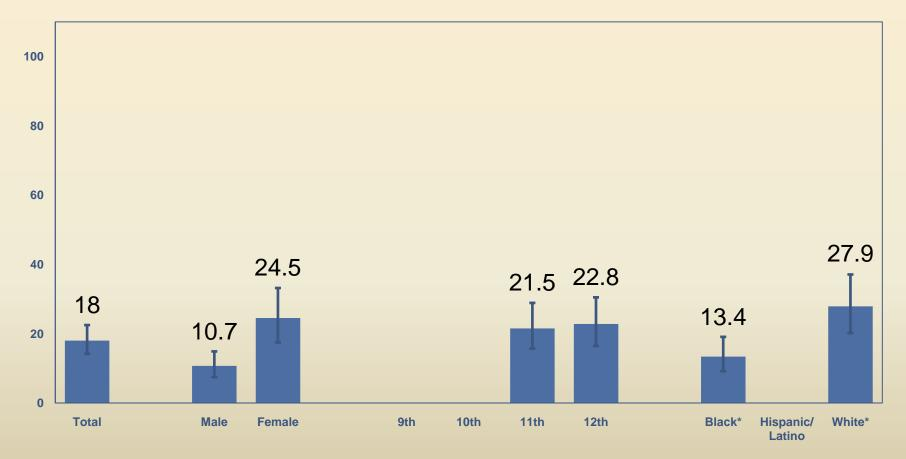
Among students who had sexual intercourse during the past three months, the percentage who used Depo-Provera (injectable birth control) to prevent pregnancy before last sexual intercourse



QNDEPO - Weighted Data \*Non-Hispanic. Missing bars indicate less than 100 students in the subgroup.

### **Charlotte-Mecklenburg County High School Survey**

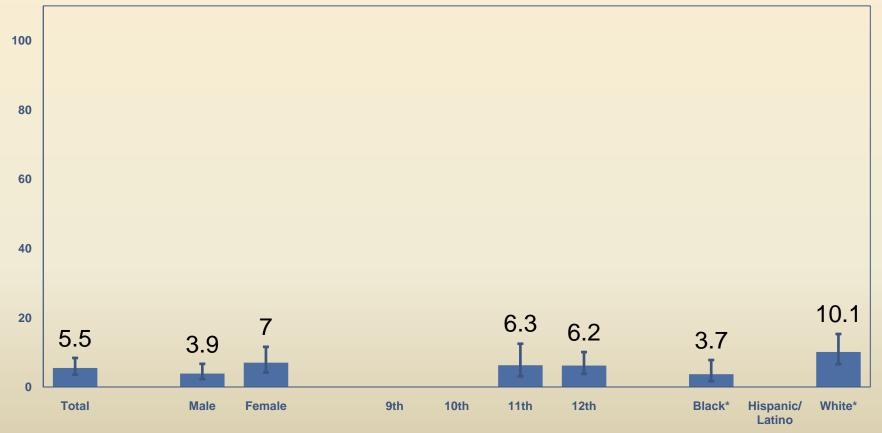
Among students who had sexual intercourse during the past three months, the percentage who used Depo-Provera (injectable birth control) or birth control pills to prevent pregnancy before last sexual intercourse



QNDEPOPL - Weighted Data \*Non-Hispanic. Missing bars indicate less than 100 students in the subgroup.

### **Charlotte-Mecklenburg County High School Survey**

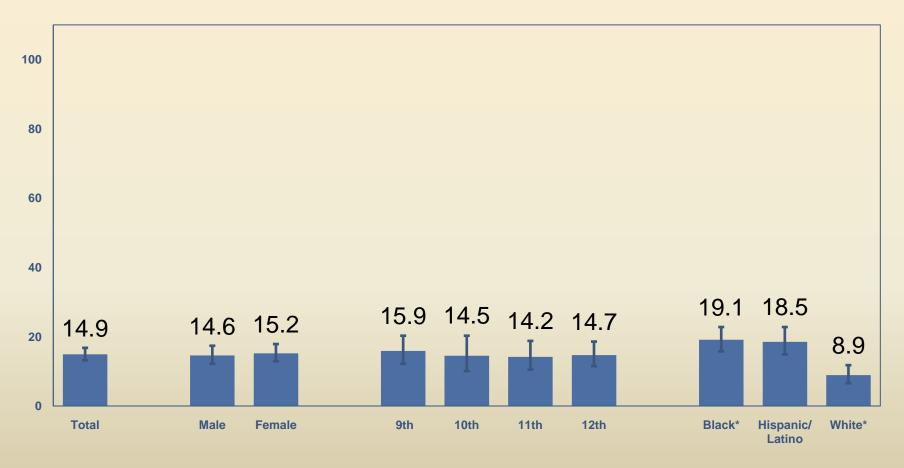
Among students who had sexual intercourse during the past three months, the percentage who used a condom during last sexual intercourse and used birth control pills or Depo-Provera before last sexual intercourse to prevent pregnancy



QNDUAL - Weighted Data \*Non-Hispanic. Missing bars indicate less than 100 students in the subgroup.

### **Charlotte-Mecklenburg County High School Survey**

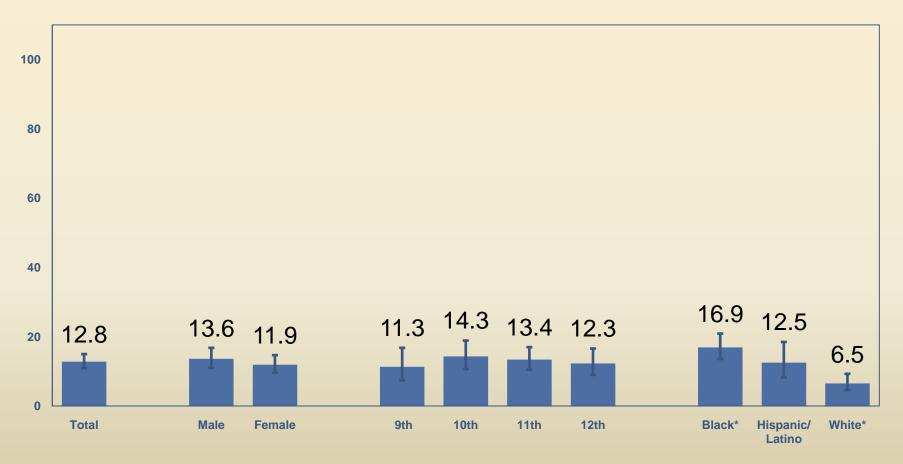
Percentage of students who were overweight (i.e., at or above the 85th percentile but below the 95th percentile for body mass index, by age and sex)\*\*



\*\*QNOWT - Weighted Data - Based on reference data from the 2000 CDC Growth Charts. \*Non-Hispanic.

### **Charlotte-Mecklenburg County High School Survey**

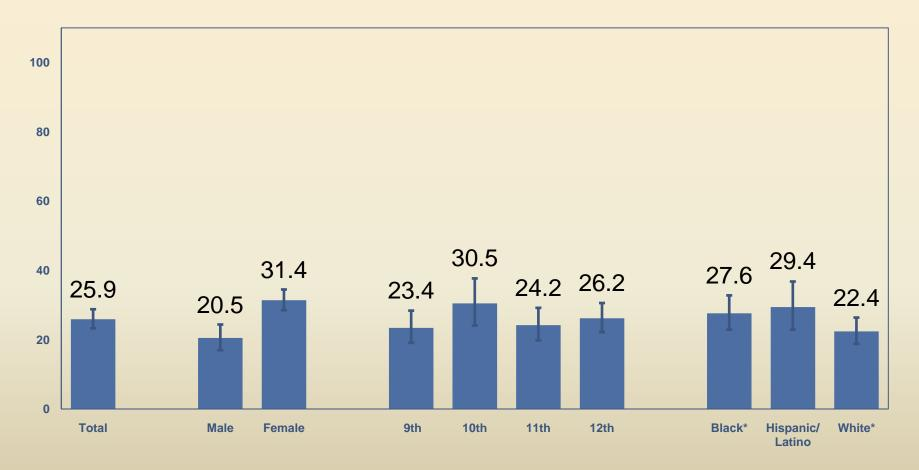
Percentage of students who were obese (i.e., at or above the 95th percentile for body mass index, by age and sex)\*\*



\*\*QNOBESE - Weighted Data - Based on reference data from the 2000 CDC Growth Charts. \*Non-Hispanic.

### **Charlotte-Mecklenburg County High School Survey**

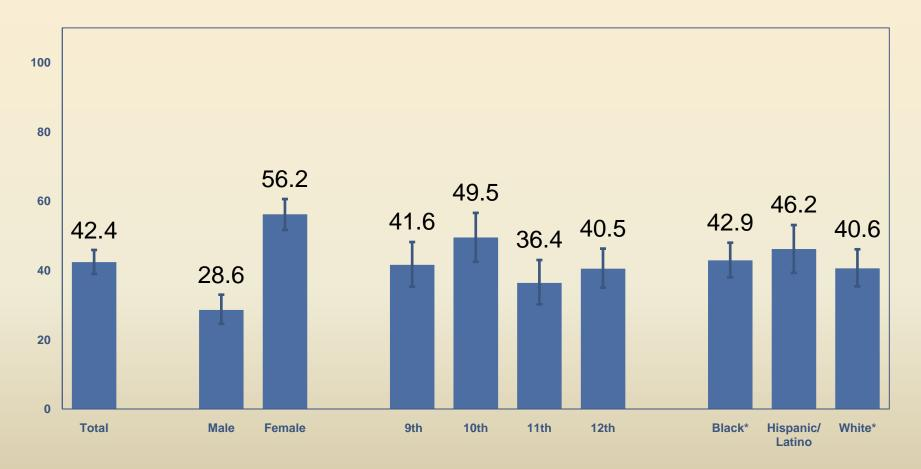
Percentage of students who described themselves as slightly or very overweight



Q67 - Weighted Data \*Non-Hispanic.

### **Charlotte-Mecklenburg County High School Survey**

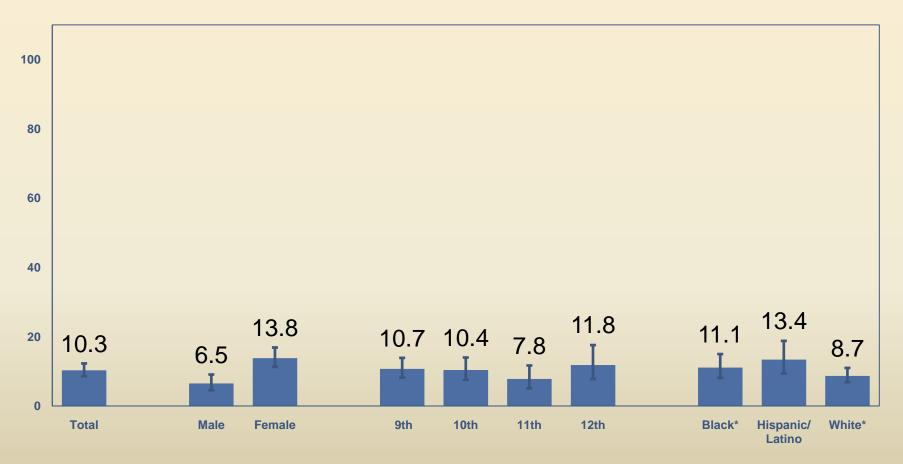
Percentage of students who were trying to lose weight



Q68 - Weighted Data \*Non-Hispanic.

### **Charlotte-Mecklenburg County High School Survey**


Percentage of students who went without eating for 24 hours or more to lose weight or to keep from gaining weight during the past 30 days



Q69 - Weighted Data \*Non-Hispanic.

### **Charlotte-Mecklenburg County High School Survey**


Percentage of students who took any diet pills, powders, or liquids without a doctor's advice to lose weight or to keep from gaining weight during the past 30 days



Q70 - Weighted Data \*Non-Hispanic.

### **Charlotte-Mecklenburg County High School Survey**

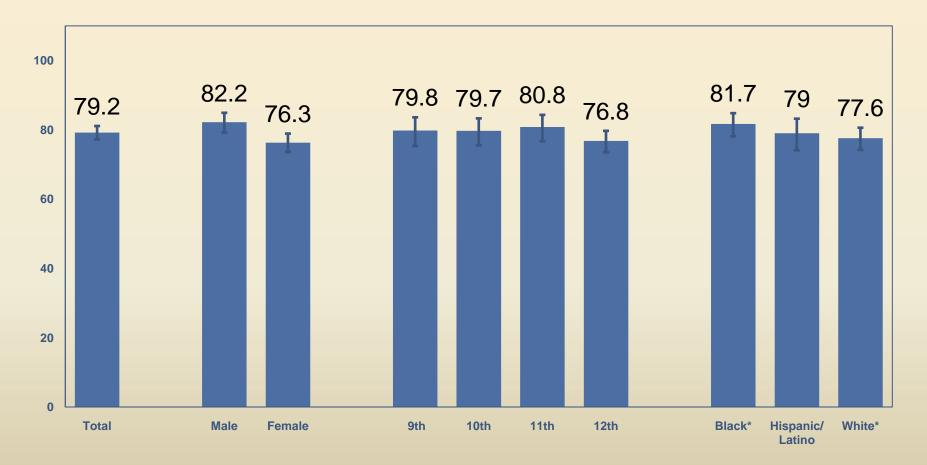
Percentage of students who vomited or took laxatives to lose weight or to keep from gaining weight during the past 30 days



Q71 - Weighted Data \*Non-Hispanic.

#### **Charlotte-Mecklenburg County High School Survey**

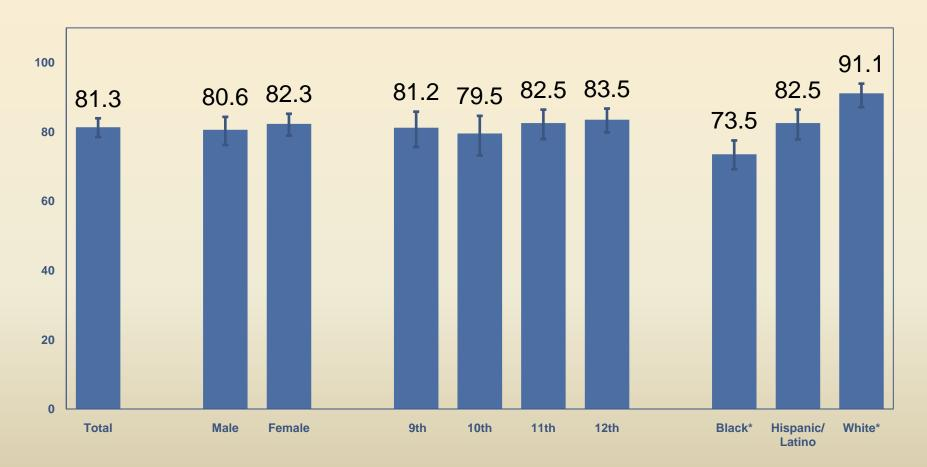
Percentage of students who drank 100% fruit juices one or more times during the past seven days



Q72 - Weighted Data \*Non-Hispanic.

#### **Charlotte-Mecklenburg County High School Survey**

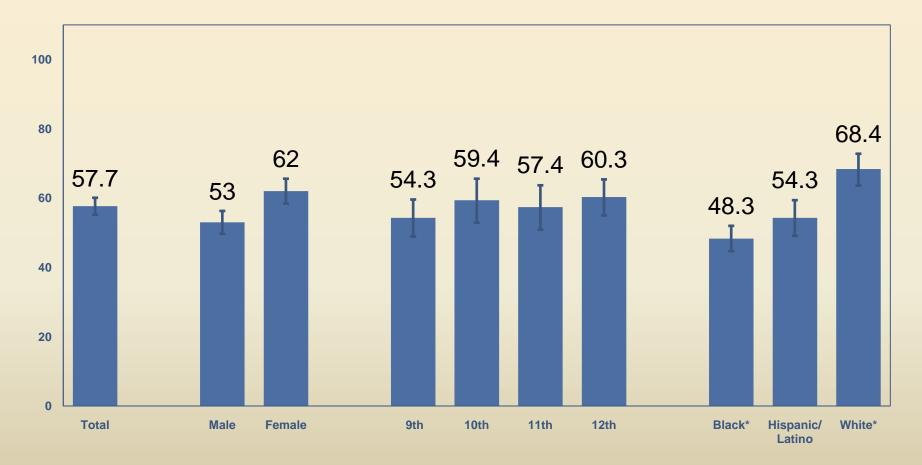
Percentage of students who ate fruit one or more times during the past seven days



Q73 - Weighted Data \*Non-Hispanic.

#### **Charlotte-Mecklenburg County High School Survey**

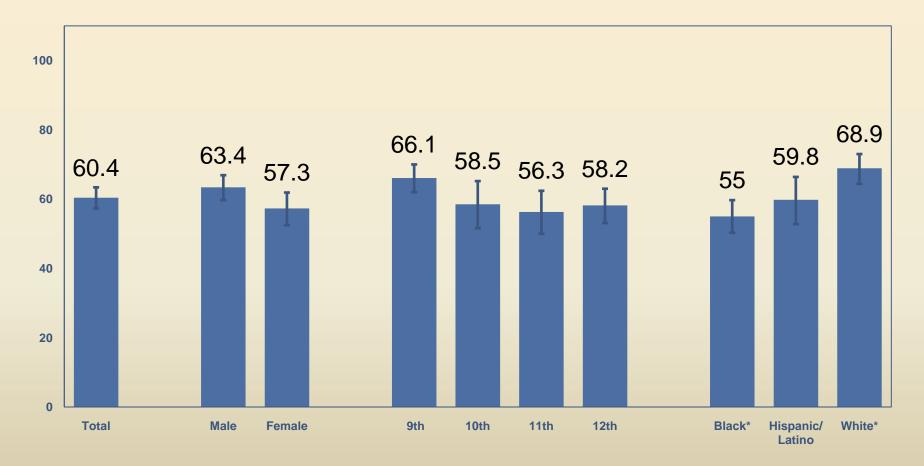
Percentage of students who ate green salad one or more times during the past seven days



Q74 - Weighted Data \*Non-Hispanic.

#### **Charlotte-Mecklenburg County High School Survey**

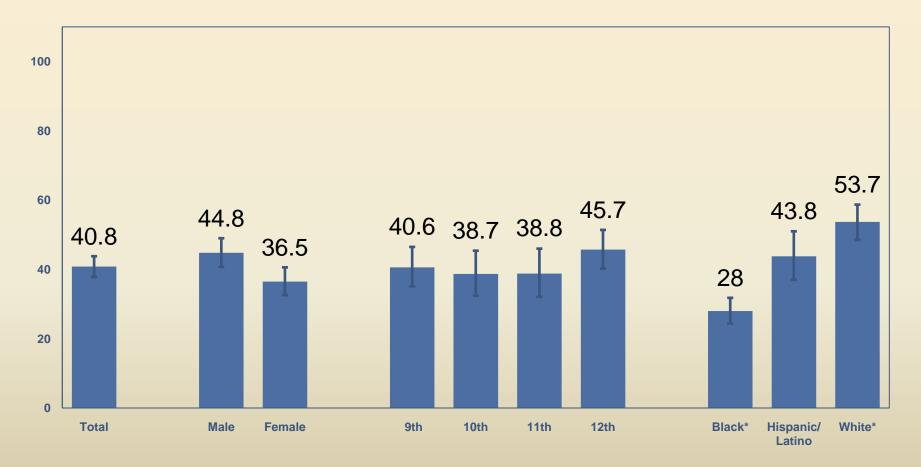
Percentage of students who ate potatoes one or more times during the past seven days



Q75 - Weighted Data \*Non-Hispanic.

### **Charlotte-Mecklenburg County High School Survey**

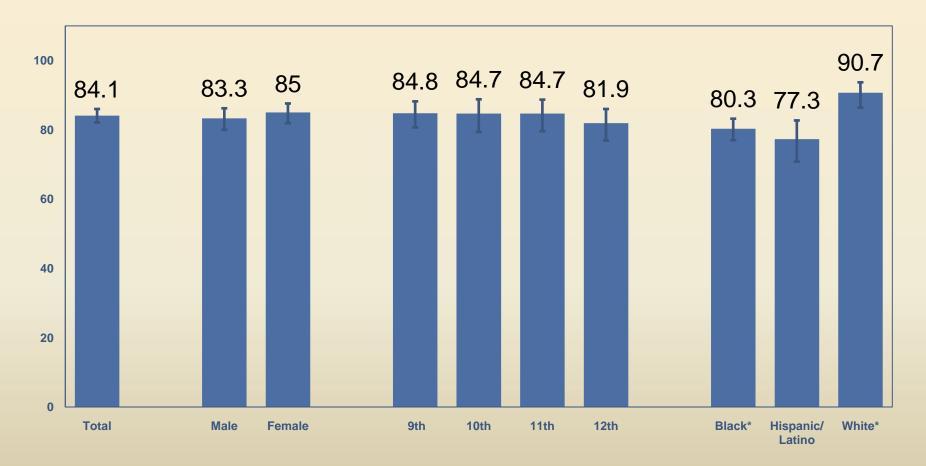
Percentage of students who ate carrots one or more times during the past seven days



Q76 - Weighted Data \*Non-Hispanic.

#### **Charlotte-Mecklenburg County High School Survey**

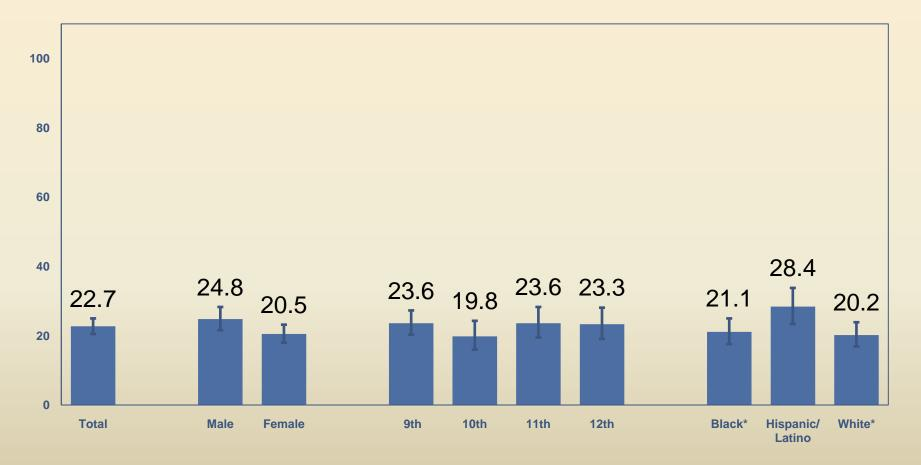
Percentage of students who ate other vegetables one or more times during the past seven days



Q77 - Weighted Data \*Non-Hispanic.

### **Charlotte-Mecklenburg County High School Survey**

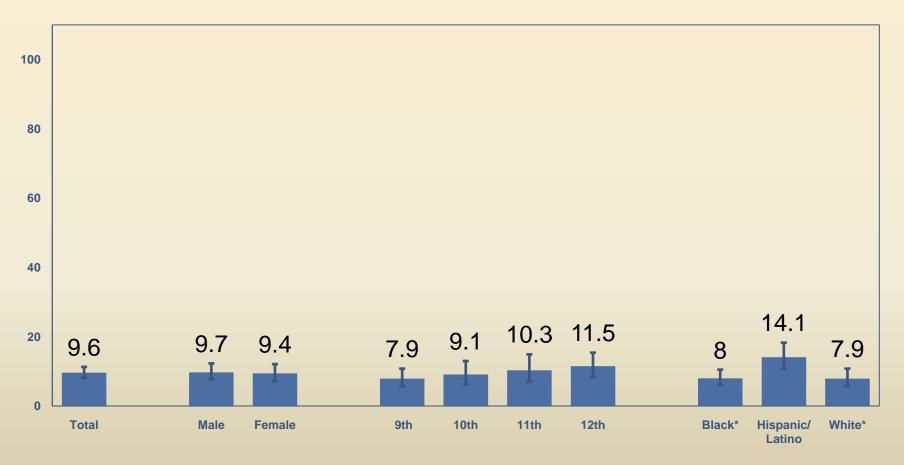
Percentage of students who ate fruits and vegetables five or more times per day during the past seven days



QNFRVG - Weighted Data \*Non-Hispanic.

### **Charlotte-Mecklenburg County High School Survey**

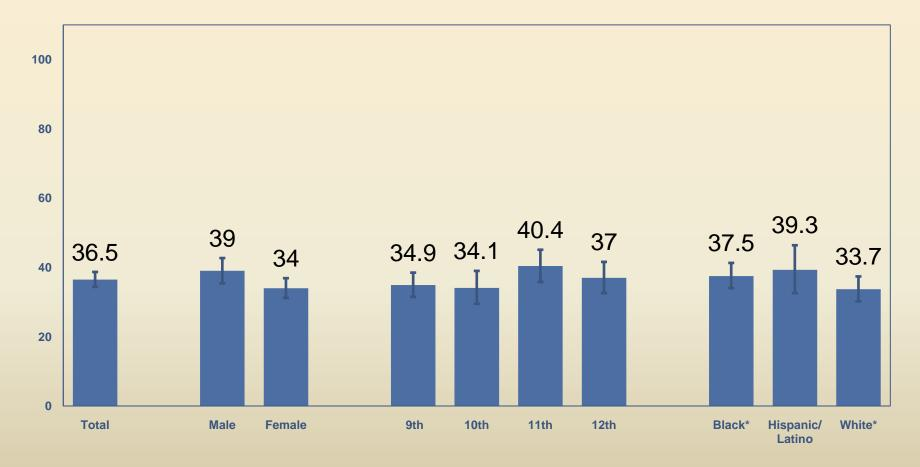
Percentage of students who ate fruits two or more times per day and ate vegetables three or more times per day during the past seven days



QNFRVG2 - Weighted Data \*Non-Hispanic.

### **Charlotte-Mecklenburg County High School Survey**

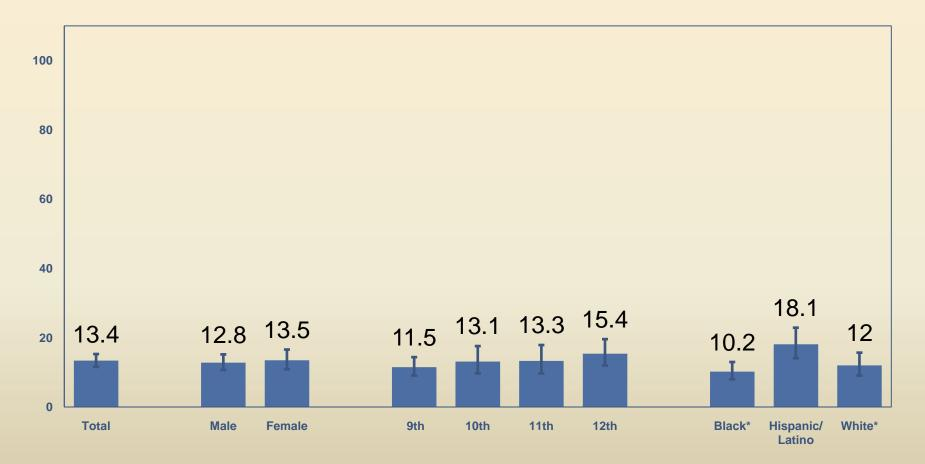
Percentage of students who ate fruits two or more times per day during the past seven days



QNFRUIT - Weighted Data \*Non-Hispanic.

### **Charlotte-Mecklenburg County High School Survey**

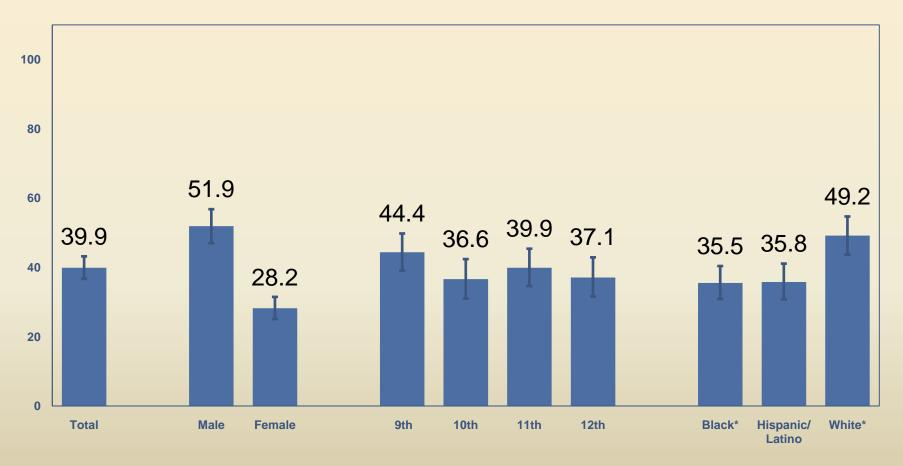
Percentage of students who ate vegetables three or more times per day during the past seven days



QNVEG - Weighted Data \*Non-Hispanic.

### **Charlotte-Mecklenburg County High School Survey**

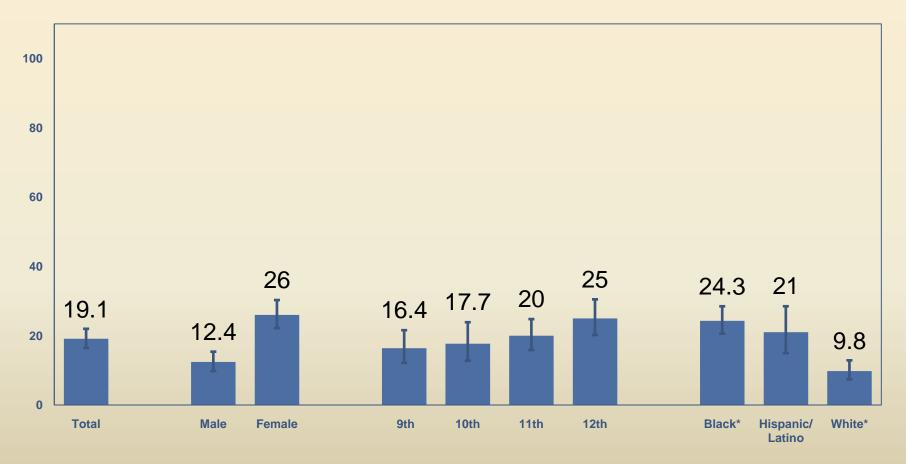
Percentage of students who were physically active for a total of at least 60 minutes per day on five or more of the past seven days



Q79 - Weighted Data \*Non-Hispanic.

### **Charlotte-Mecklenburg County High School Survey**

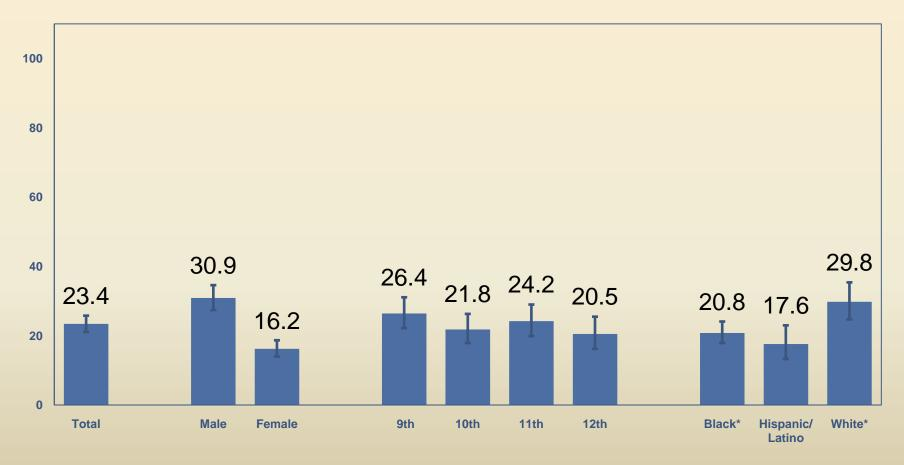
Percentage of students who were physically active for a total of at least 60 minutes per day on 0 of the past seven days



QNPA0DAY - Weighted Data \*Non-Hispanic.

### **Charlotte-Mecklenburg County High School Survey**

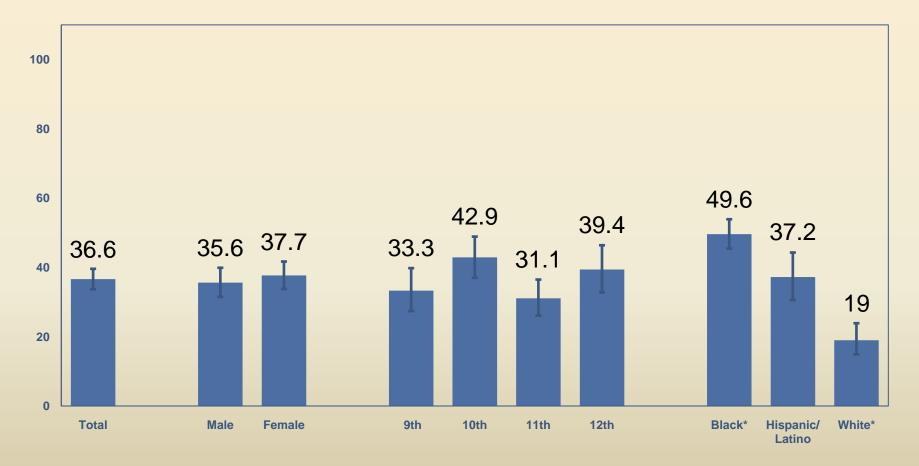
Percentage of students who were physically active for a total of at least 60 minutes per day on 7 of the past seven days



QNPA7DAY - Weighted Data \*Non-Hispanic.

### **Charlotte-Mecklenburg County High School Survey**

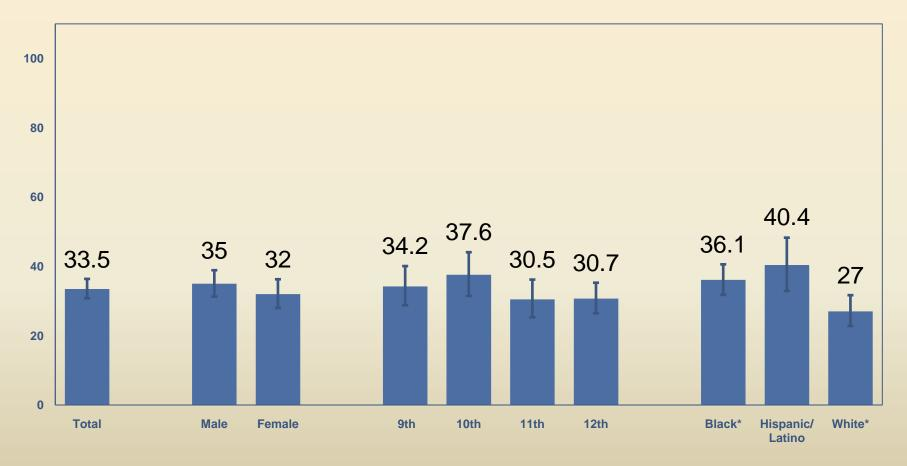
Percentage of students who watched three or more hours per day of TV on an average school day



Q80 - Weighted Data \*Non-Hispanic.

### **Charlotte-Mecklenburg County High School Survey**

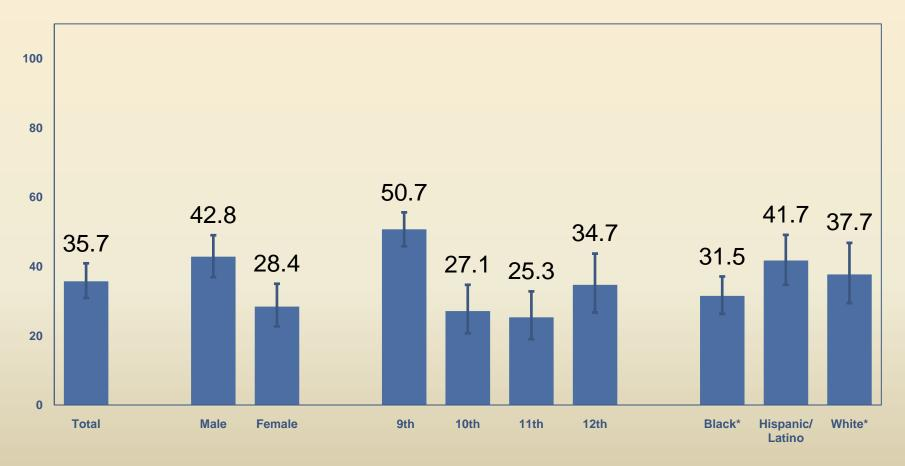
Percentage of students who played video or computer games or used a computer for something that was not school work three or more hours per day on an average school day



Q81 - Weighted Data \*Non-Hispanic.

### **Charlotte-Mecklenburg County High School Survey**

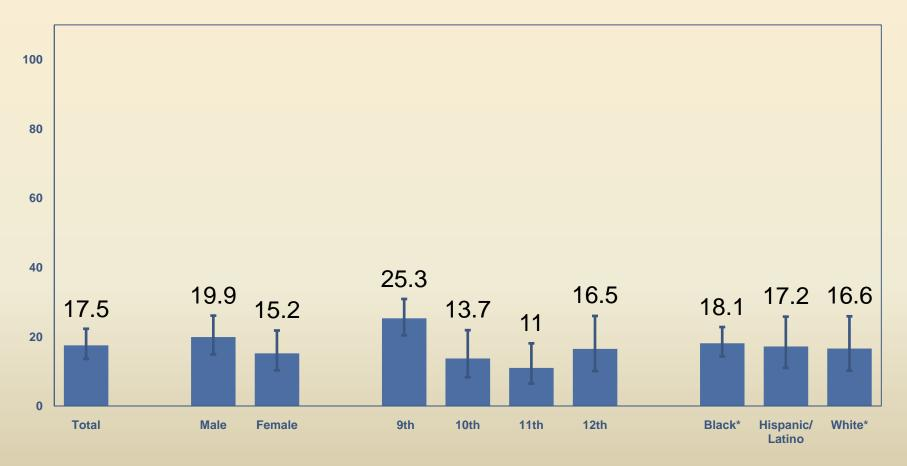
Percentage of students who attended physical education (PE) classes on one or more days in an average week when they were in school



Q82 - Weighted Data \*Non-Hispanic.

### **Charlotte-Mecklenburg County High School Survey**

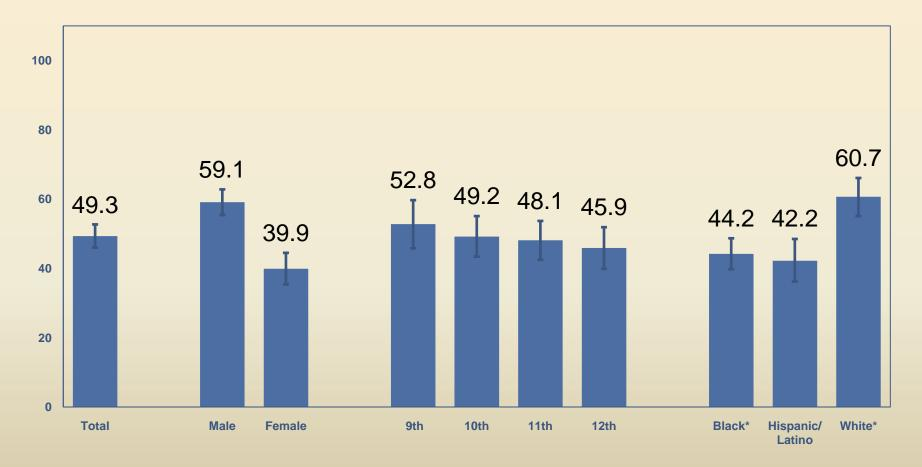
Percentage of students who attended physical education (PE) classes daily in an average week when they were in school



QNDLYPE - Weighted Data \*Non-Hispanic.

### **Charlotte-Mecklenburg County High School Survey**

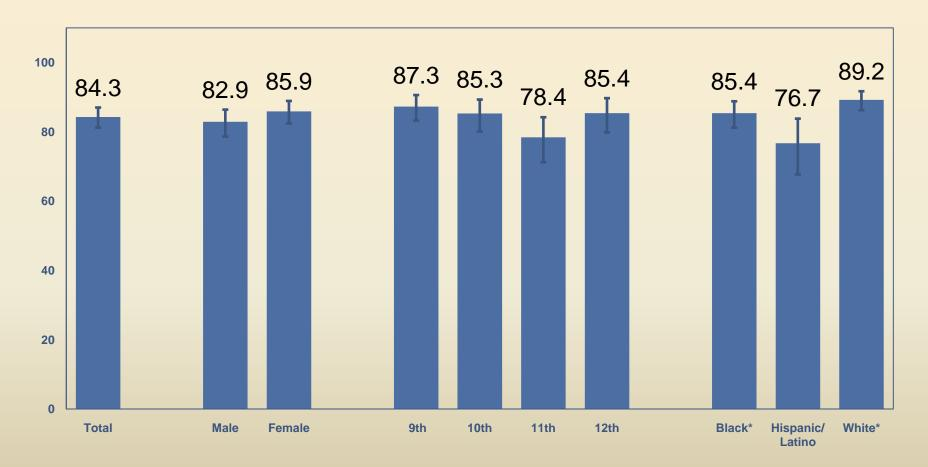
Percentage of students who played on one or more sports teams during the past 12 months



Q83 - Weighted Data \*Non-Hispanic.

#### **Charlotte-Mecklenburg County High School Survey**

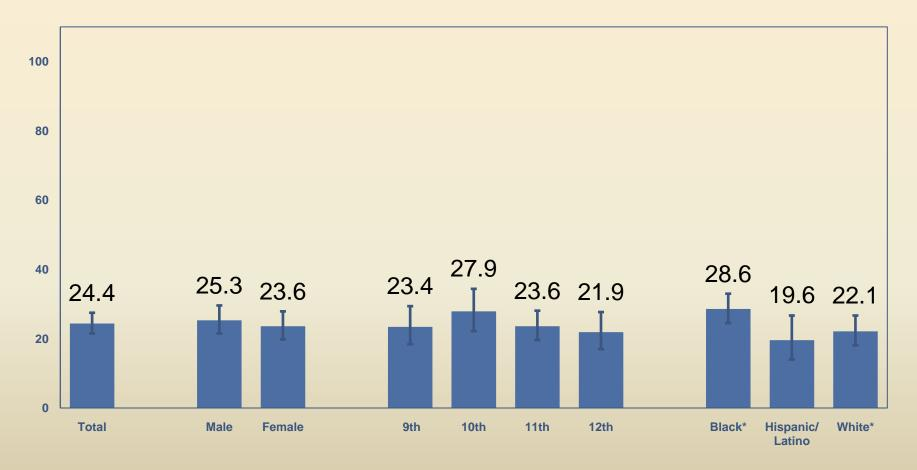
Percentage of students who had ever been taught in school about AIDS or HIV infection



Q84 - Weighted Data \*Non-Hispanic.

### **Charlotte-Mecklenburg County High School Survey**

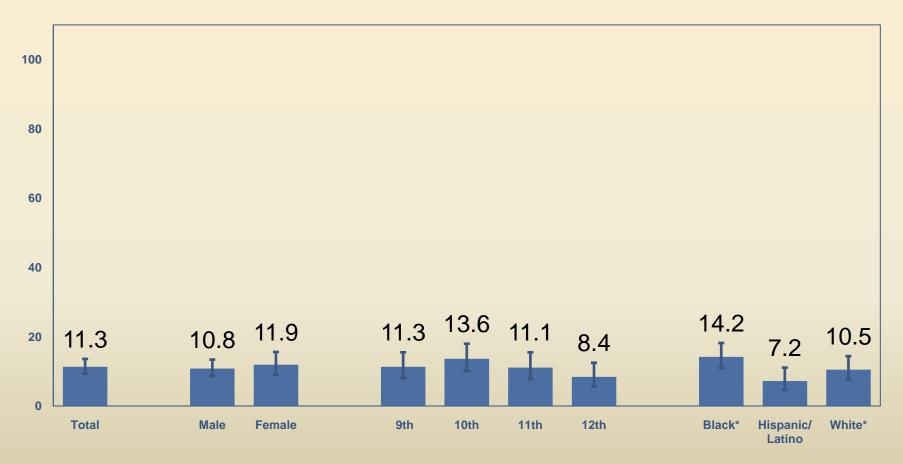
Percentage of students who had ever been told by a doctor or nurse that they had asthma



Q85 - Weighted Data \*Non-Hispanic.

### **Charlotte-Mecklenburg County High School Survey**

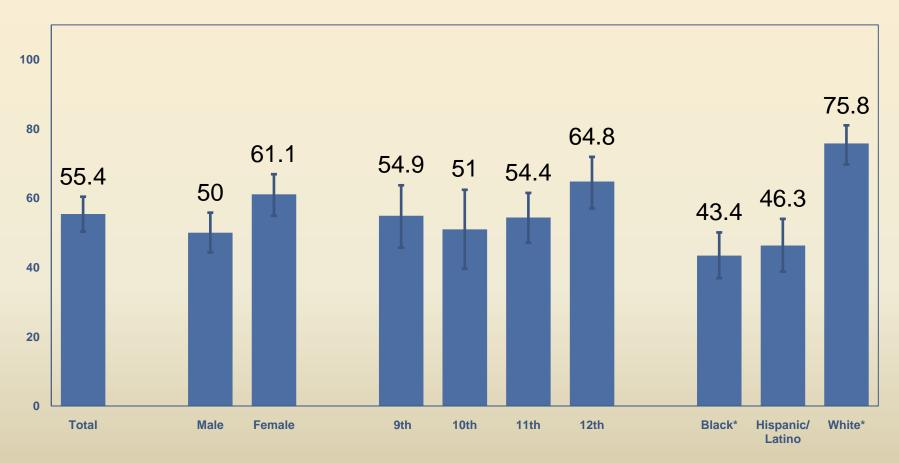
Percentage of students who had been told by a doctor or nurse that they had asthma and who still have asthma



Q86 - Weighted Data \*Non-Hispanic.

### **Charlotte-Mecklenburg County High School Survey**

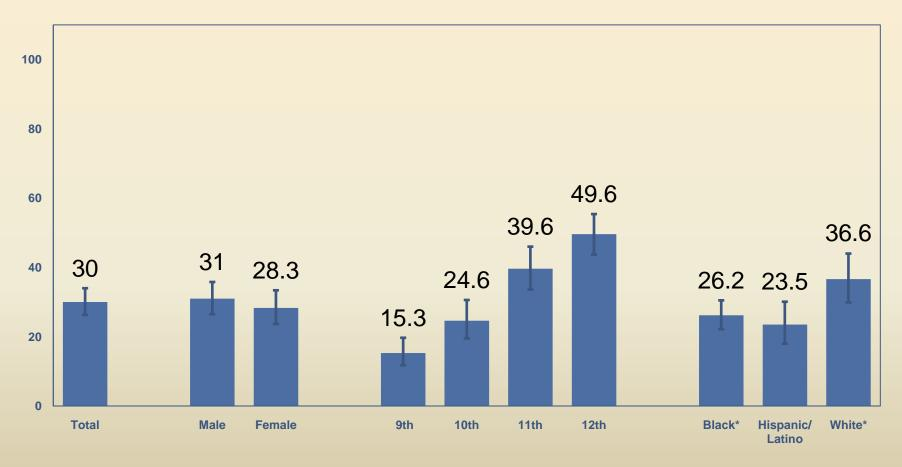
Percentage of students who would describe their grades in school as mostly A's or B's during the past 12 months



Q87 - Weighted Data \*Non-Hispanic.

### **Charlotte-Mecklenburg County High School Survey**

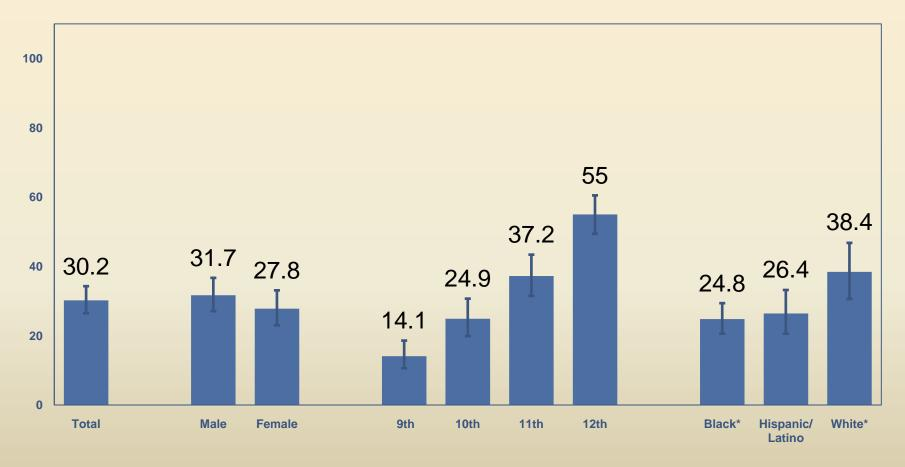
Percentage of students who texted or e-mailed while driving a car or other vehicle on one or more of the past 30 days



Q88 - Weighted Data \*Non-Hispanic.

### **Charlotte-Mecklenburg County High School Survey**

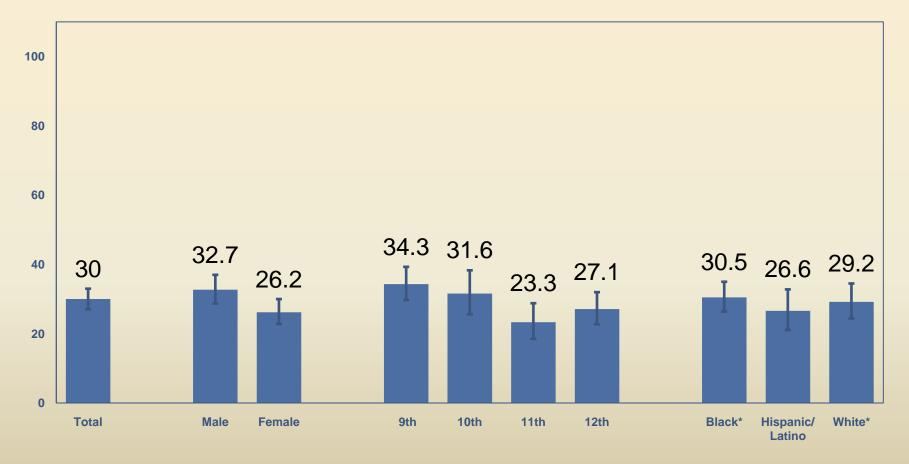
Percentage of students who talked on a cell phone while driving a car or other vehicle on one or more of the past 30 days



Q89 - Weighted Data \*Non-Hispanic.

### **Charlotte-Mecklenburg County High School Survey**

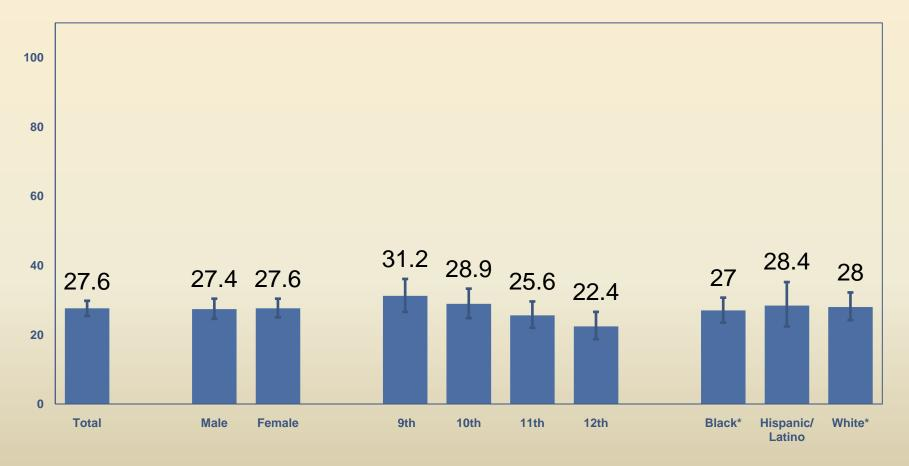
Percentage of students whose property, such as their car, clothing, or books, had been stolen or deliberately damaged on school property one or more times during the past 12 months



Q90 - Weighted Data \*Non-Hispanic.

### **Charlotte-Mecklenburg County High School Survey**

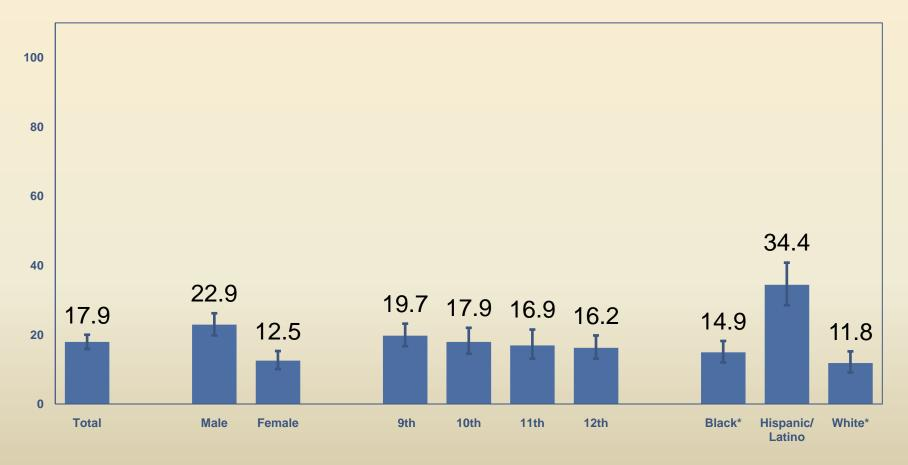
Percentage of students who have ever been the victim of teasing or name calling during the past 12 months because of their weight, size, or physical appearance



Q91 - Weighted Data \*Non-Hispanic.

#### **Charlotte-Mecklenburg County High School Survey**

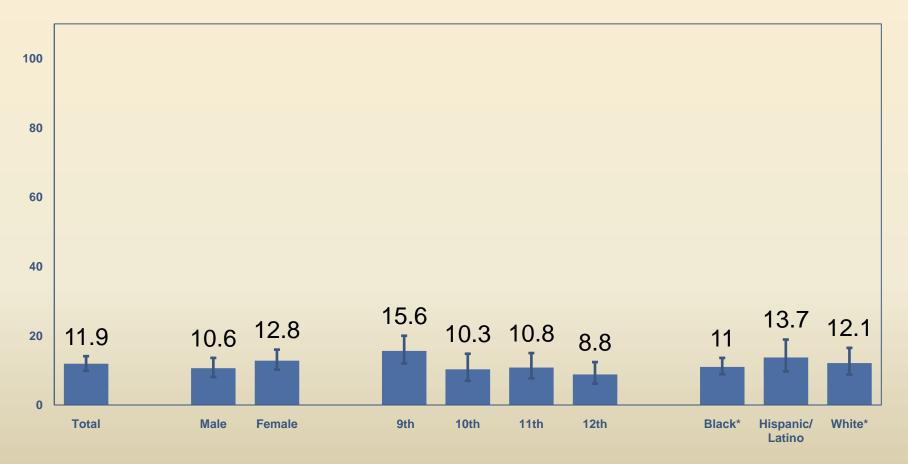
Percentage of students who have ever been the victim of teasing or name calling during the past 12 months because of their race or ethnic background



Q92 - Weighted Data \*Non-Hispanic.

#### **Charlotte-Mecklenburg County High School Survey**

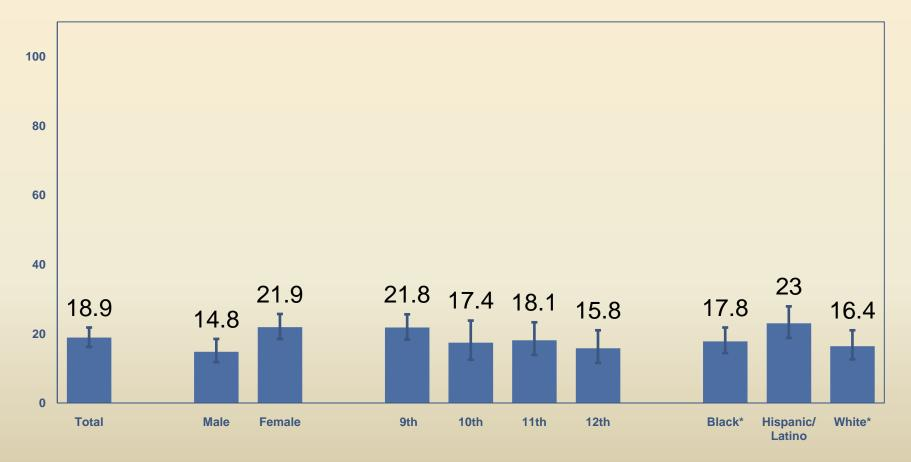
Percentage of students who have ever been the victim of teasing or name calling during the past 12 months because someone thought they were gay, lesbian, or bisexual



Q93 - Weighted Data \*Non-Hispanic.

### **Charlotte-Mecklenburg County High School Survey**

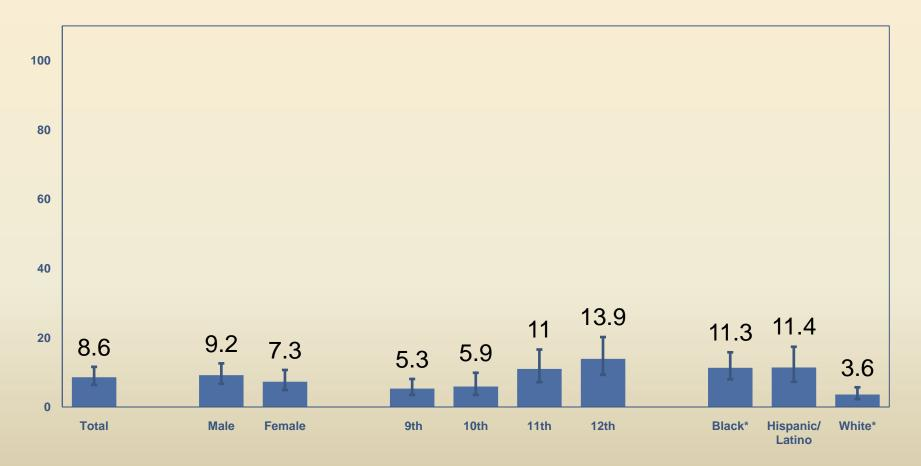
Percentage of students who did something to purposely hurt themselves without wanting to die, such as cutting or burning themselves on purpose, one or more times during the past 12 months



Q94 - Weighted Data \*Non-Hispanic.

### **Charlotte-Mecklenburg County High School Survey**

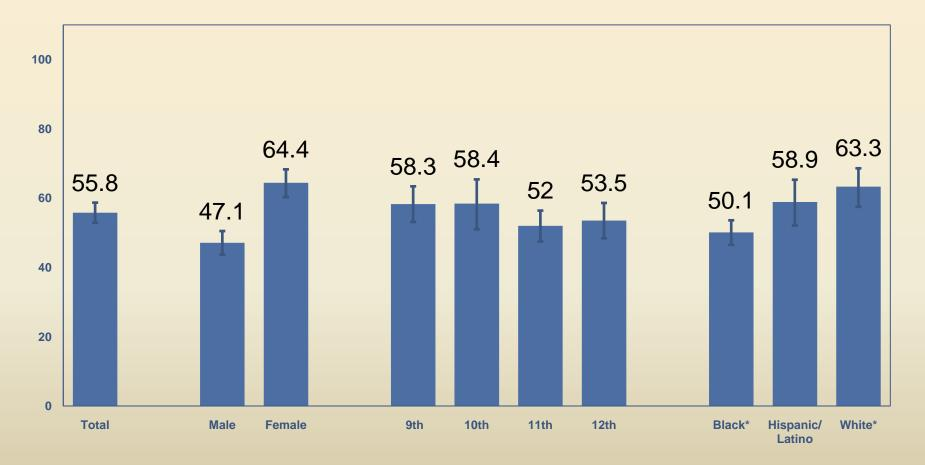
Percentage of students who have been pregnant or gotten someone pregnant one or more times



Q95 - Weighted Data \*Non-Hispanic.


### **Charlotte-Mecklenburg County High School Survey**

Percentage of students who exercised to lose weight or to keep from gaining weight during the past 30 days



#### **Charlotte-Mecklenburg County High School Survey**


Percentage of students who drank a can, bottle, or glass of an energy drink, such as Red Bull or Jolt, one or more times per day during the past seven days



Q97 - Weighted Data \*Non-Hispanic.

### **Charlotte-Mecklenburg County High School Survey**

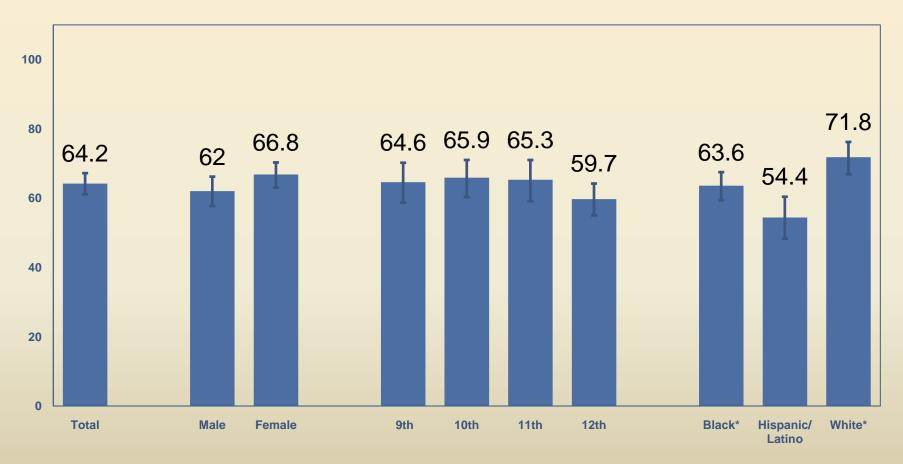
Among students who have asthma, the percentage who went to an emergency room or urgent care center during the past 12 months because of their asthma



Q98 - Weighted Data \*Non-Hispanic. Missing bars indicate less than 100 students in the subgroup.

#### **Charlotte-Mecklenburg County High School Survey**

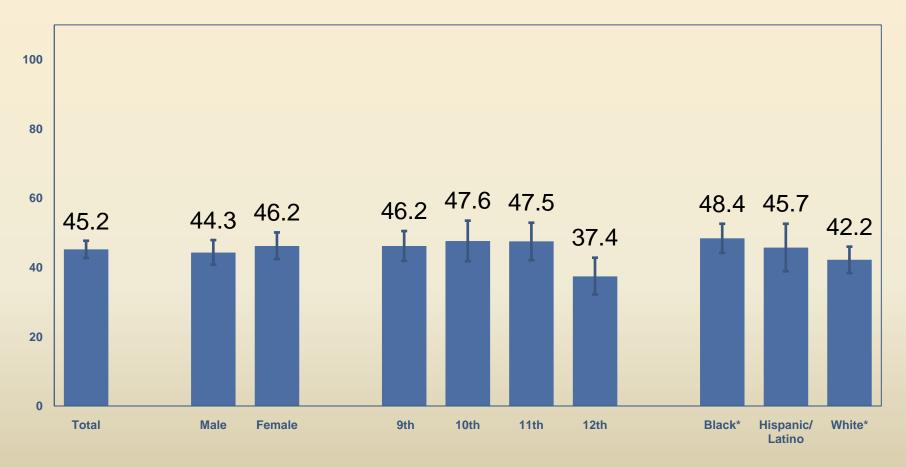
Percentage of students who last saw a doctor or nurse for a check-up or physical exam during the past 12 months when they were not sick or injured



Q99 - Weighted Data \*Non-Hispanic.

### **Charlotte-Mecklenburg County High School Survey**

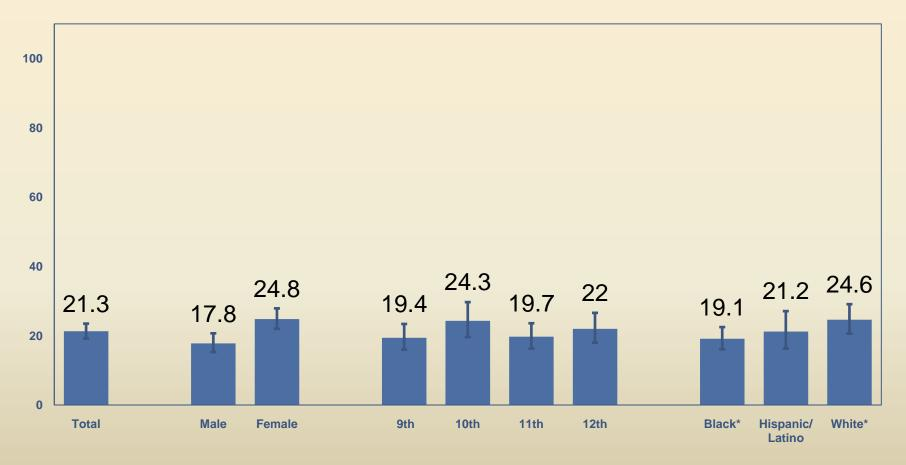
Among students who have had a check-up, the percentage whose doctor or nurse discussed how to maintain a healthy weight during their last check-up



Q100 - Weighted Data \*Non-Hispanic.

#### **Charlotte-Mecklenburg County High School Survey**

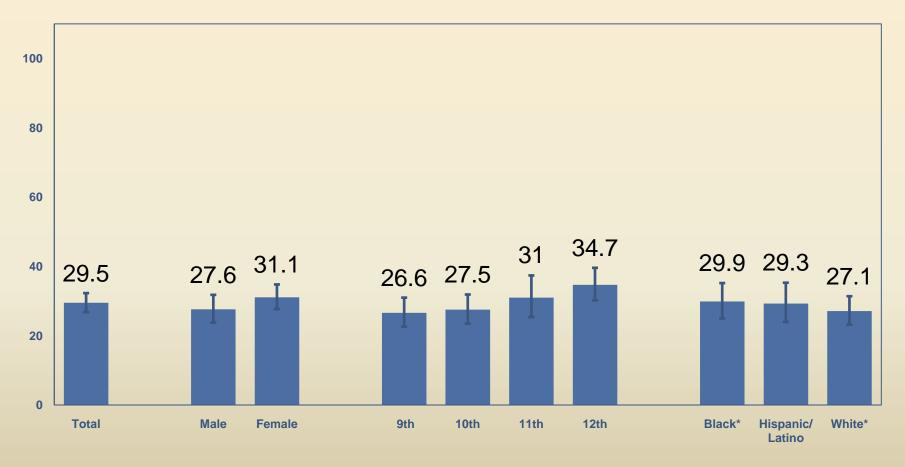
Percentage of students who most of the time or always get the kind of help they need when they feel sad, empty, hopeless, angry, or anxious



Q101 - Weighted Data \*Non-Hispanic.

#### **Charlotte-Mecklenburg County High School Survey**

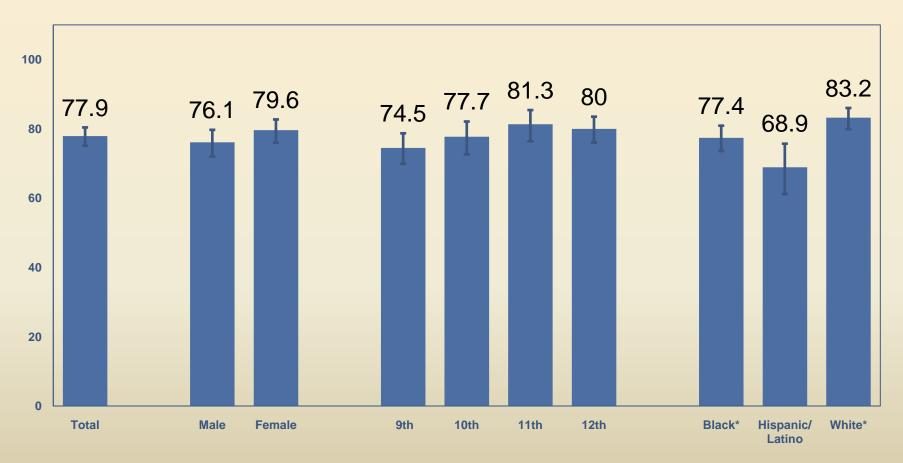
Percentage of students who talked to a teacher or other adult in their school about a personal problem they had during the past 12 months



Q102 - Weighted Data \*Non-Hispanic.

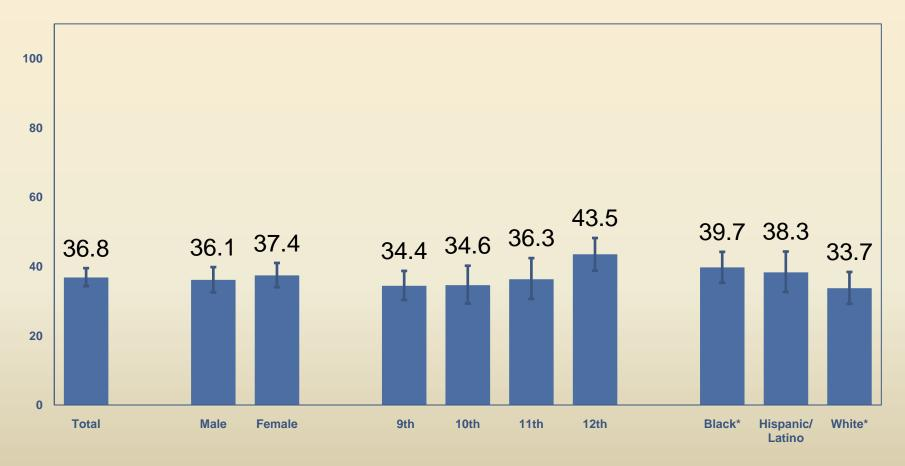
#### **Charlotte-Mecklenburg County High School Survey**

Percentage of students who would feel comfortable seeking help from one or more adults besides their parents if they had an important question affecting their life



### **Charlotte-Mecklenburg County High School Survey**

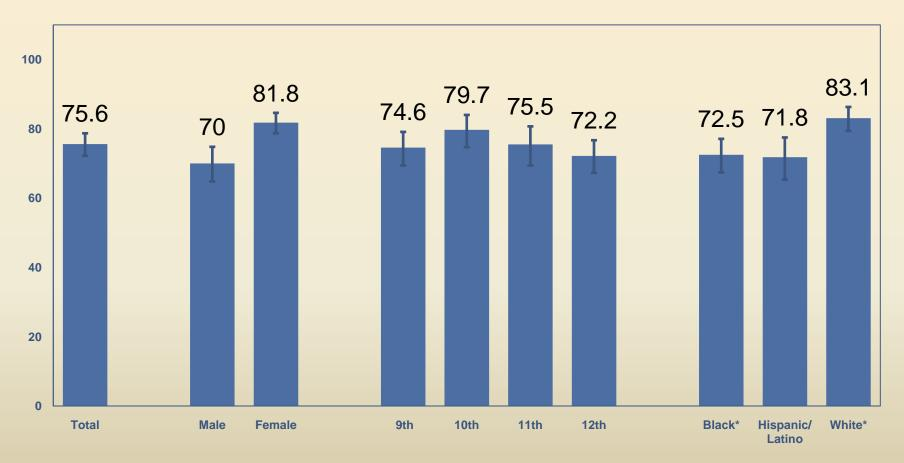
Percentage of students who are alone after school without a parent or trusted adult three or more hours on an average school day



Q104 - Weighted Data \*Non-Hispanic.

#### **Charlotte-Mecklenburg County High School Survey**

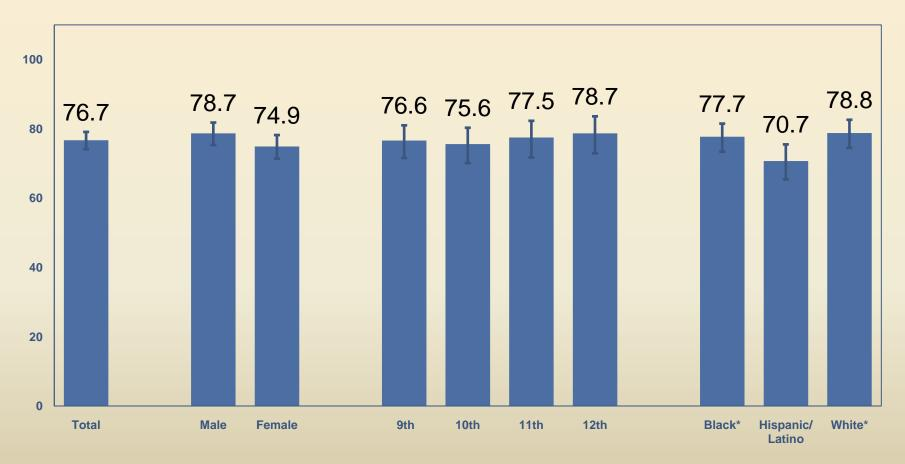
Percentage of students whose parents or other adults in their family most of the time or always ask where they are going or with whom they will be



Q105 - Weighted Data \*Non-Hispanic.

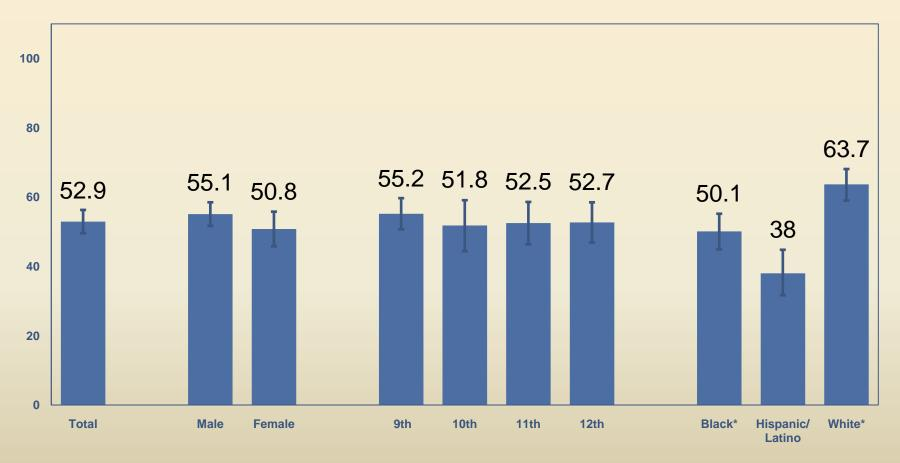
#### **Charlotte-Mecklenburg County High School Survey**

Percentage of students who strongly agree or agree that their parents or other adults in their family have clear rules and consequences for their behavior



### **Charlotte-Mecklenburg County High School Survey**

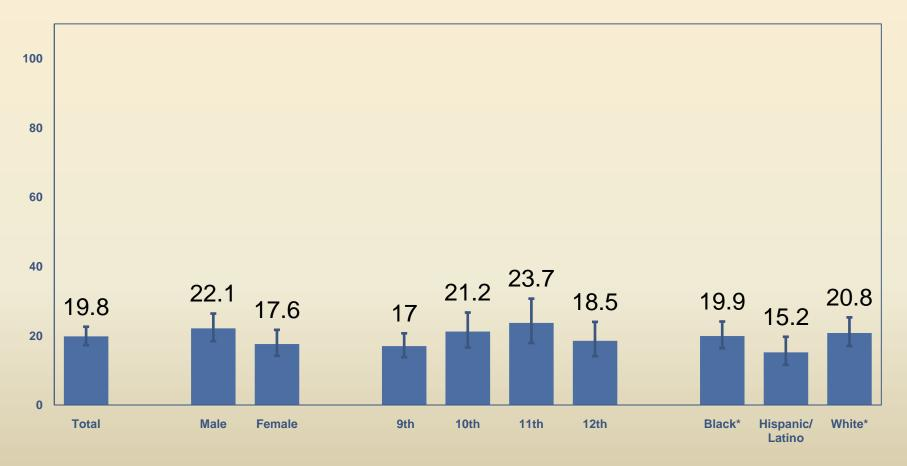
Percentage of students who strongly agree or agree that in their community they feel like they matter to people



Q107 - Weighted Data \*Non-Hispanic.

### **Charlotte-Mecklenburg County High School Survey**

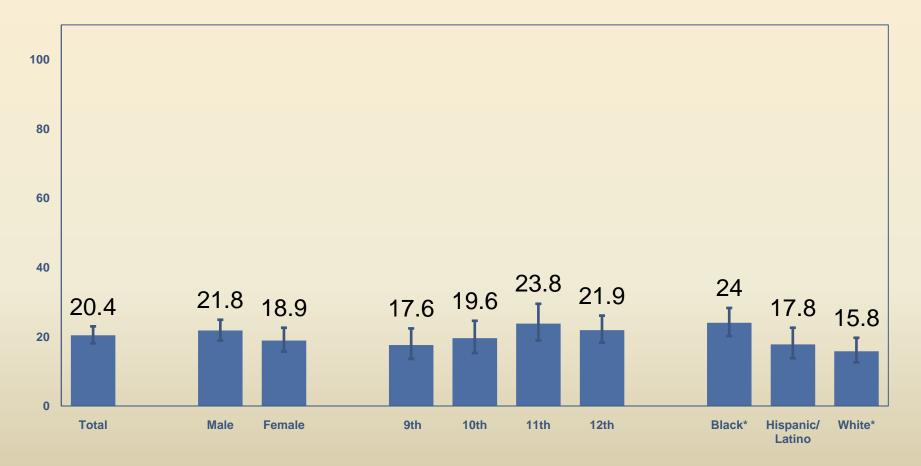
Percentage of students who disagree or strongly disagree that harassment and bullying by other students is a problem at their school



Q108 - Weighted Data \*Non-Hispanic.

### **Charlotte-Mecklenburg County High School Survey**


Percentage of students who disagree or strongly disagree that illegal drugs are a problem at their school



Q109 - Weighted Data \*Non-Hispanic.

#### **Charlotte-Mecklenburg County High School Survey**

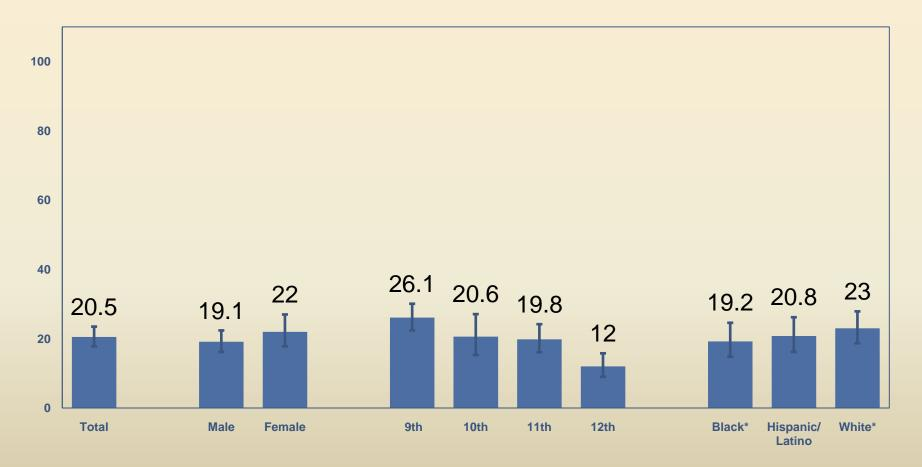
Percentage of students who most of the time or always went hungry during the past 30 days because there was not enough food in their home



Q110 - Weighted Data \*Non-Hispanic.

#### **Charlotte-Mecklenburg County High School Survey**

Percentage of students who get eight or more hours of sleep on average school night



Q111 - Weighted Data \*Non-Hispanic.

#### **Charlotte-Mecklenburg County High School Survey**

Percentage of students who probably or definitely will complete a post high school program such as a vocational training program, military service, community college, or 4-year college

